

Green powertrains EV maturity Local taxation & specificities

November 2023 edition

Better with every move.





Wired for success: a country-by-country guide to EV readiness

Welcome to the 2023 Mobility Guide, your trusted compass in the dynamic landscape of global mobility. As we navigate the ever-evolving world of electric vehicles (EVs), sustainable practices, and international fleet management, this guide has been meticulously crafted to empower you with insights and strategies that will shape the future of your mobility.



Navigating EVs in a changing landscape

Over the past year, the sales growth of electric vehicles in 2022 and the first half of 2023 has accelerated compared with previous years confirming that electrification is a megatrend. The question isn't anymore if but how fast the electrification will happen. But, as we venture into the realm of EVs, we also recognise the challenges and uncertainties. Inflation and geopolitical factors affecting cars prices and electricity prices, and concerns about residual values, battery performance and recycling are issues that cannot be overlooked. The main critical concerns on the horizon are the building of a new EV supply chain for the automotive industry, our dependency on a few batteries suppliers, inflation on battery raw materials, particularly lithium, to meet the soaring demand for EVs. These challenges together with legislative and fiscal evolutions could potentially impact the trajectory of EV market share in the second half of this decade.

As we explore the data and trends per market within this guide, keep in mind the dynamic nature of the electric vehicle landscape. Our goal is to empower you with the knowledge and insights needed to navigate this transformative era in the automotive industry successfully and adapt your trajectory according to market maturity. These insights are crucial for businesses looking to navigate the electrified mobility landscape effectively.

Providing a one-stop-shop solution for electrification goes hand in hand with accompanying our clients in this journey, jointly supporting the achievement of their corporate climate goals. With this purpose in mind, we have developed a set of consulting tools that allow joint navigation through this complex environment, characterised by various taxation and incentive schemes, and by different regulations and country specificities.

Global reach, unmatched value

In 2023, the automotive industry witnessed a seismic shift as ALD Automotive joined forces with LeasePlan, creating an automotive juggernaut with unparalleled global reach. This combined group is positioned to be the global mobility player with the world's largest multibrand EV fleet with half a million of EVs on September 30th, 2023 in 44 countries and 16 partners countries. Think of it as your passport to a worldwide mobility partner, ensuring seamless operations and unparalleled customer value across borders. The synergy of these two giants opens doors to unprecedented possibilities for our valued international mobility managers.

Expanding horizons in Asia and beyond

Our commitment to providing you with a comprehensive view extends beyond traditional boundaries. In this year's Mobility Guide, we proudly incorporate Thailand into our scoring matrix and broaden our lens to encompass the United Arab Emirates (UAE). These additions reflect the ever-expanding landscape of electric vehicle readiness and maturity, offering you a more holistic perspective for your international mobility's strategic decisions.

Client centric electrification

At the heart of our services lies a relentless client focus. We understand that electrification is not a one-size-fits-all endeavour. Our consulting services take centre stage in this edition. We've been hard at work in 2023, performing over 50 specific cases for international clients. Notably, our wellrecognised Net Zero Programme, tailored to individual clients, support your journey towards ambitious CO₂ emissions reduction goals and give you concrete outputs in term of

CO₂ footprint baseline, trajectory and action plans. Our commitment to precision and sustainability is unwavering.

As you immerse yourself in the 2023 Mobility Guide, envision it as your compass in the pursuit of sustainable mobility strategy. It's not just a guide; it's your gateway to a greener future. Happy reading, and may your international fleets thrive in the era of electrification.

"Veolia Group aims to be the benchmark company for ecological transformation. In this journey, our international partnership with Ayvens is key to bring value to our businesses, helping transform our sustainability goals into concrete actions and deliverables, regarding fleet as well as alternative mobility solutions."

Wilfried Duchez

Group Fleet & Mobility Deputy Director Veolia

Diagnose

- Benchmarking against peers & best practices
- Exploring country & employee readiness
- Creating a CO₃ & TCO baseline
- **Defining targets**

Model TCO & CO2 scenarios

Project the CO₂ outputs and total cost of ownership (TCO) of the selected vehicles

Select the best mobility solutions

- Optimising your TCO incl. energy costs, vehicles & OEM selection
- Possibilities for multimodal mobility
- Charging solutions tailored to your usage for both commercial and passenger fleets

Engage your stakeholders & employees

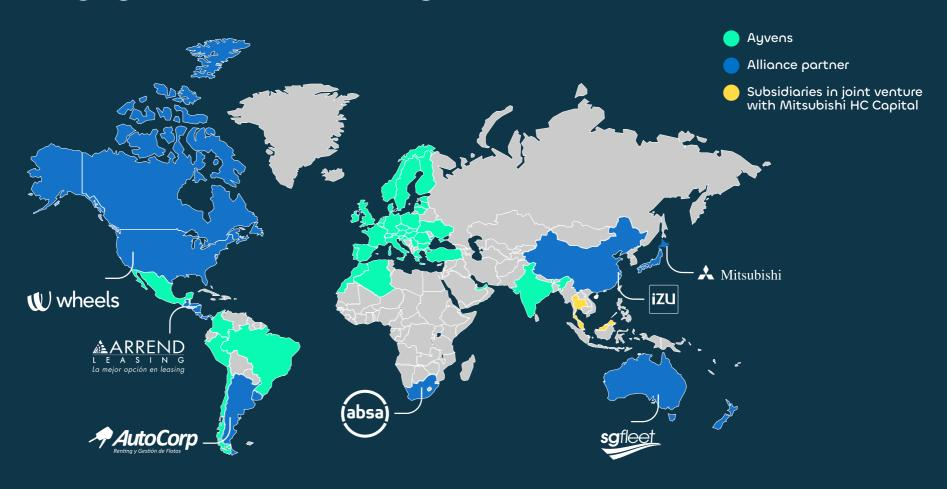
- Strengthening your business case
- Providing training materials

Implement, monitor & optimise

- Updating your mobility policy
- Managing mobility and charging solutions implementation
- Reporting capability to track TCO & CO₂ evolution
- Measuring employee satisfaction



Supporting you wherever you need us



~3,4 million vehicles in **44** subsidiaries

+ Alliance ~ 4,5 million vehicles in **Partners** 61 countries

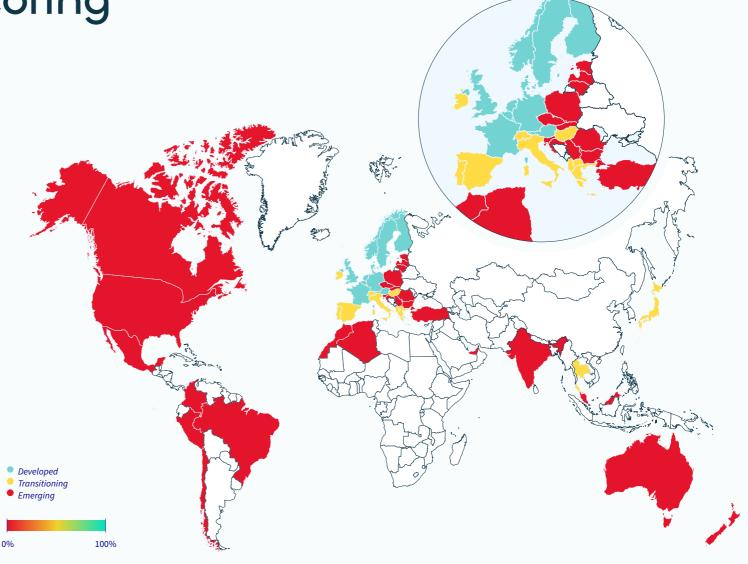
EV maturity scoring

Our Mobility Guide scores countries according to their level of EV Maturity on an annual basis. Our aim is to support global fleet managers in their journey towards electrification, providing a snapshot of EV maturity for each country.

This scoring allows you to answer legitimate questions as where to start the energy transition and at which pace.

- Countries with scoring above 60 points
 Austria, Belgium, Denmark, Finland, France, Germany,
 Luxembourg, Netherlands, Norway, Sweden, UK
- Countries with scoring above 40 points
 Greece, Hungary, Ireland, Italy, Japan, Portugal, Spain,
 Switzerland, Thailand
- Countries with scoring below 40 points
 Algeria Australia Brazil Bulgaria Canada

Algeria, Australia, Brazil, Bulgaria, Canada, Chile, Colombia, Croatia, Czech Republic, Estonia, India, Latvia, Lithuania, Malaysia, Mexico, Morocco, New Zealand, Peru, Poland, Romania, Serbia, Slovakia, Slovenia, Turkey, UAE, USA



Sources: EV Volumes - EAFO-European Alternative Fuels Observatory - ACEA - electricitymaps

Our scoring rationale

The scoring methodology we have used for the 2023 edition of the Mobility Guide takes into consideration several **factors and hurdles when transitioning** to an electrified fleet.

The main barriers to BEV adoption are range anxiety, charging infrastructure complexity and affordability.

In this guide, our aim is to **provide an unbiased view of these barriers**, focusing on **6 pillars**, highlighted here with the **metrics taken into consideration**.

The sum of these pillars produces the total country score.

1. EV adoption

Assessment of the electrified sales volumes and market share versus the total industry volume. A greater weighting is added to the BEV share versus other electrified powertrains.

2. Charging infrastructure

Metrics take into consideration the quality, quantity and complexity of public charging stations, relative to the number of electric cars that will need to charge and the relative coverage per 100 km.

3. Taxation and regulation

Countries identified where the government or main cities apply subsidies and/or incentives to adopt greener powertrains.

4. Green powertrain offering

Analysis and measurement on the breadth of BEV model choices available to customers. Consideration is applied to unique models sold over the past 12 months to ensure there is appetite in the market.

5. BEV TCO parity

When measuring the competitiveness of operating a BEV, direct segment comparisons are completed, or when BEV alternatives are not available a basket of ICE competitors is used.

6. Sustainability relevance

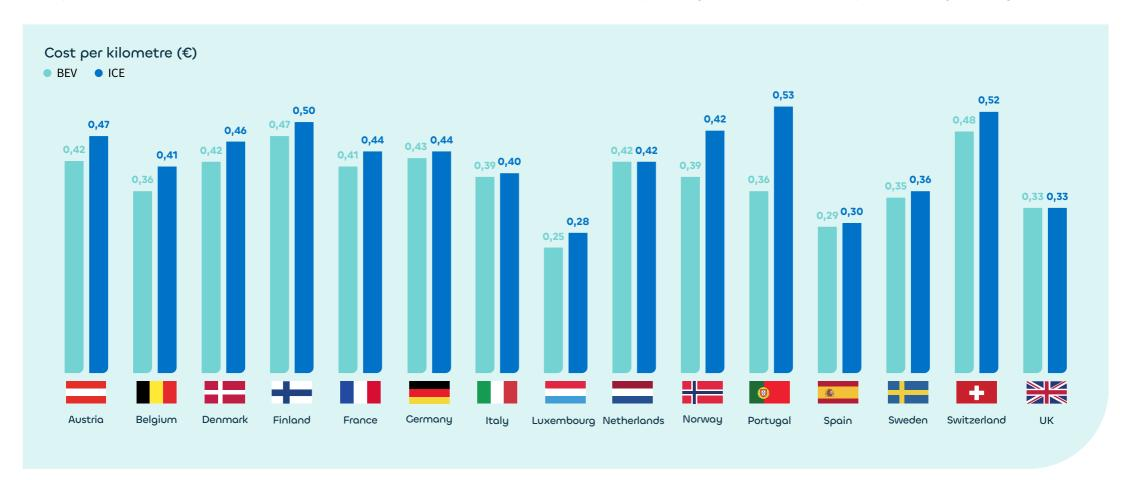
Measurement of carbon intensity at the grid. A greater weighting is added to the higher proportion of renewables sources and the share of low carbon.



Sources: EV Volumes - EAFO-European Alternative Fuels Observatory - ACEA - electricity maps - ALD Automotive internal databases. Metrics highlighted in **bold** have been represented in the country individual scorecards.

Operating a BEV is cheaper than ICE in many EU countries

Cost per km for 48 months/120.000 km, BEV VS ICE TCO Benchmark H2 2023 – all passenger car models in scope excluding Top Mgmt



3 levels of maturity across our global scope

Category 1: Developed

For the first category, we selected the TOP 11 countries where EVs have either established a strong presence or where there are favorable conditions towards their adoption in the coming future.

Country Scoring above 60 points



Category 2: Transitioning

Within this second category, we have countries that have shown a concrete interest in electrification.

However, due to local challenges, we foresee the transition happening in the mid-term for these markets.

Country scoring above 40 points

Thailand



Category 3: Emerging

In the Emerging category, we included countries where the hurdles of charging, affordability and availability are still difficult to overcome.

Countries with scoring below 40 points



Category 1: Developed

Country	SCORE 2023	EV Adoption (0-25)	Charging infrastructure (0-20)	Taxation & regulation (0-20)	Green powertrain offer (0-15)	Sustainability relevance (0-5)	BEV TCO Parity (0-15)	vs 2022
Norway	81	21	14	15	15	5	11	-1
Austria	69	14	10	15	11	5	14	2
Netherlands	68	18	17	15	14	1	3	-9
Belgium	65	12	10	14	12	3	14	3
Sweden	65	20	8	11	14	5	7	-2
Finland	62	16	13	11	10	3	9	-4
France	60	14	7	10	13	5	11	=
Luxembourg	60	14	10	10	11	1	14	=
Cermany	60	15	12	13	12	1	7	=
Denmark	60	15	8	9	12	3	13	=
United Kingdom	60	15	11	14	14	3	3	-1
Least EV ready	Most EV ready)						

Category 2: Transitioning

Country	SCORE 2023	EV Adoption (0-25)	Charging infrastructure (0-20)	Taxation & regulation (0-20)	Green powertrain offer (0-15)	Sustainability relevance (0-5)	BEV TCO Parity (0-15)	vs 2022
® Portugal	57	11	11	7	10	3	15	=
Switzerland	54	14	7	5	12	5	11	-1
Ireland	51	14	7	10	9	2	9	-5
Italy	48	9	10	9	11	1	8	3
Japan	48	9	9	9	6	1	14	5
Spain	45	9	8	7	11	3	7	6
Greece	43	8	9	8	8	1	9	3
Hungary	40	11	9	7	9	3	1	2
Thailand	40	8	8	4	6	1	13	N/A
Least EV ready	Most EV ready)						



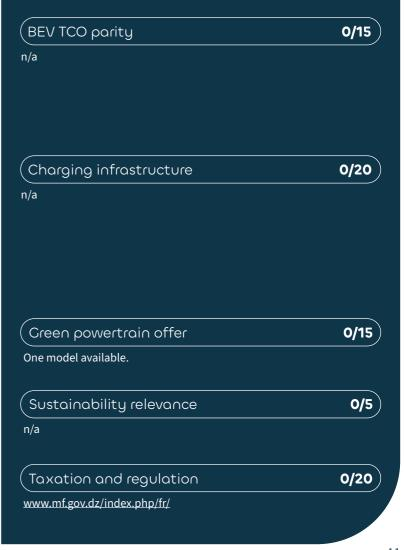


EV maturity scoring 6/100



EV adoption 6/25 **Powertrain mix** Growth 2022 vs 2021 All market new vehicles registrations 2022 All market PC BEV n/a BEV PHEV n/a PHEV HEV n/a ICE 25% Petrol 75[%] Diesel **Passenger cars** Top 3 BEV All market PC >^CI^ Dacia Sandero RENAULT 2 n/a 2 3 n/a B2B main players Top 3 e-LCV **BEV & PHEV** All market LCV Hybrid 1 n/a Alt fuel 2 n/a Petrol **Light commercial** 100% Diesel 3 n/a vehicles n/a n/a n/a 2

B2B main players







S4/100



Powertrain mix

All market new vehicles registrations 2022

4,3% BEV
0,7% PHEV
10,5% HEV
67,5% Petrol
17% Diesel
0% Other





0,02% BEV & PHEV

99,9% Hybrid, alt fuel, petrol and diesel



Growth 2022 vs 2021

All market PC

- +95% BEV
- **+70**% PHEV
- **-2**% ICE

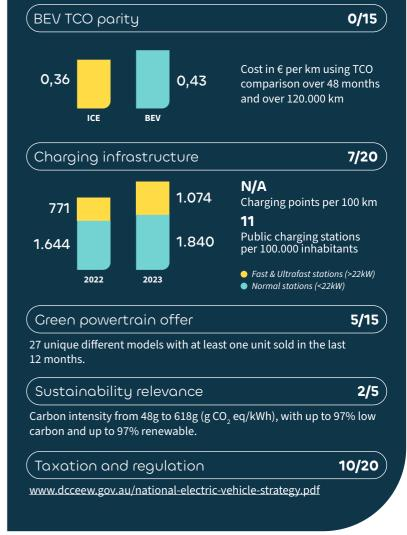
Top 3 BEV

All market PC

- 1 Tesla Model 3
- 2 Tesla Model Y
- 3 BYD Yuan Plus / Atto-3 BEV

Top 3 e-LCV

- Renault Kangoo
- 2 BYD T3
- Ford E-Transit





Taxation and regulation

10/20



Registration tax & ownership benefits

 \$2.500 lower purchase prices thanks to the removed 5% import tariff for EVs priced under the Luxury Car Tax limit.



Employee benefit

- You do not pay Fringe Benefit Tax if you provide private use of an electric car that meets all the following conditions:
- the car is a zero or low emissions vehicle
- the first time the car is both held and used is on or after July 1th 2022
- the car is used by a current employee or their associates (such as family members)
- luxury car tax (LCT) has never been payable on the importation or sale of the car



EV infrastructure subsidy

 The federal government has announced co-investment with the private sector to fund 50.000 charging stations in Australian homes.

Furthermore, states are investing are funding charging infrastructure. For example, the Queensland's Electric Super Highway fast charging network will provide comprehensive coverage of regional and rural Queensland across more than 54 locations, once complete.



Company tax benefit

 States provide subsidies for fleet electrification. For instance, the New South Wales state government is providing \$105 million in fleet incentives to help local councils and businesses buy new electric vehicles.



Purchase subsidy

 Up to \$2.000 off the purchase price of EVs and PHEVs first used on or after July 1st 2022. The Government will apply the exemption retrospectively to eligible cars. PHEVs will only be covered until April 1st 2025.



Regulation

 Australia has no mandatory fuel efficiency standard for light vehicles.





69/100

EV adoption 14/25

Powertrain mix

All market new vehicles registrations 2022

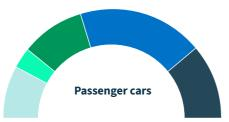
16% BEV

6[%] PHEV

19% HEV

37% Petrol

22[%] Diesel





B2B main players

7.5% BEV & PHEV **1.0**% Hybrid

0,3% Alt fuel

4,4% Petrol

87% Diesel





Growth 2022 vs 2021

All Market PC

+2% BEV

-15% PHEV

-16%ICE

Top 3 BEV

All Market PC

Tesla Model Y

2 VW ID.4

3 Cupra Born

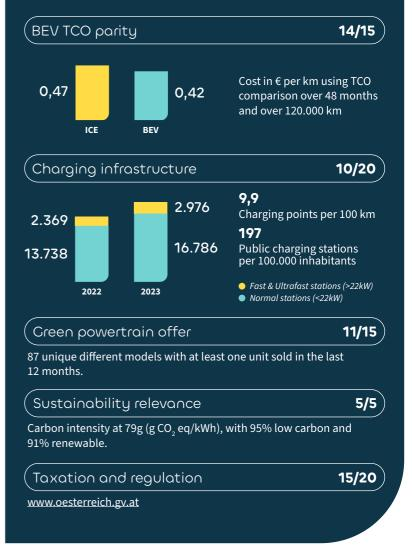
Top 3 e-LCV

All Market I CV

1 Renault Kangoo

2 Opel/Vxh. Vivaro-e

Peugeot e-Expert



= Austria

Taxation and regulation

15/20



Registration tax & ownership benefits

- All cars below 103gCO₃/km (WLTP value) are registration tax-free, no VAT, no NoVa.
- On ownership tax, BEVs are 100% tax-exempt from all relevant federal taxes, except VAT.
- Circulation tax (motorbezogene Versicherungssteuer) is calculated on the basis of the engine's horsepower. PHEV's have to pay only for the ICE part.



Employee benefit

• For employees, the private use of a zero-emission company car, and the electricity to charge it publicly, are exempted from taxation as benefit in kind.

For charging in private homes, the used electricity can be reimbursed tax free to a certain amount (amount is set by the energy regulatory agency once a year).



Company tax benefit

• Input tax reduction (Vorsteuerabzug) possible. It is possible for companies to reduce the input tax when purchasing a BEV. The purchase price limit for this (partial) reduction is €80.000 (including VAT).

From January 1st 2023, an investment allowance of 15 percent of the purchase costs can be claimed for tax purposes when purchasing electric cars for business.



Purchase subsidy

• For private individuals, companies and municipalities, the subsidy amounts up to €5.000 per BEV & FCEV and up to €2.500 per PHEV on conditions that purchase price is below €60.000 (incl. VAT) & with a pure electric range of 60km or more. Diesel-Hybrids are not eligible. eLCVs (category N1) can get a grant of up to €12.500 (depending on permissible maximum weight).



EV infrastructure subsidy

• Subsidy scheme supporting the installation and purchase of public charging stations. The subsidy to companies depends on the type of charging stations and its usage, ranging from as low as €900 (if AC and not publicly available) and can be up to €30.000 (DC ≥100 kW and publicly avilable).

The scheme for private individuals grants €600 per charging station (non OCPP compliant and single or two-family dwellings), but can go up to €1.800 per smart charging station (OCPP compliant) and if in multi-use installation.



Regulation

- BEVs are exempt from paying parking fees in several cities.
- Some highways allows higher speed limits for BEV.





EV maturity scoring 65/100

EV adoption 12/25

Powertrain mix

All market new vehicles registrations 2022

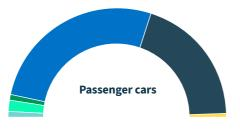
2% BEV

3% PHEV 2% HEV

53[%] Petrol

39% Diesel

1⁷⁰ Other





3,3% BEV & PHEV **0,1**% Hybrid **0,2**% Alt fuel

5,9% Petrol
90% Diesel



Growth 2022 vs 2021

All Market PC

+72% BEV

+51% PHEV

+28% ICE


Top 3 BEV

All Market PC

- Tesla Model Y
- 2 VW ID.4
- 3 Audi Q4 E-Tron

Top 3 e-LCV

- 1 Citroën e-Berlingo Van
- 2 VW ID.BUZZ Cargo
- Ford E-Transit





Taxation and regulation

14/20



Registration tax & ownership benefits

- Regional differences:
- Brussels: minimal rate of 61,50 for ZEV
- Flanders: exempted for ZEV
- Wallonia: minimal rate of 61,50 for ZEV



Employee benefit

 Minimal Benefit in Kind of €1.540 yearly or 4% of 6/7 of fiscal catalog value.



EV infrastructure subsidy

- For corporations: 150% deductibility (including different expenses such as installation and assessment) if installed between January 1st 2023 and August 31th 2024, and only if publically accessible and intelligent.
- Privately: tax benefit of 30% for a maximum €1.500 investment if installed between January 1st 2023 and December 31st 2023 and only if intelligent and providing green electricity.



Company tax benefit

- 100% deductibility for ZEV.
- PHEV ordered between January 1st 2023 June 31st 2023:
- 100% deductibility of the vehicle
- 100% deductibility of the electricity cost
- 50% deductibility of the fuel cost



Purchase subsidy

n/a



Regulation

- Regional Low Emission Zones (LEZ.). Exclusion of most polluting vehicles in main cities. Brussels, Antwerp and Ghent, based on the Euro standard.
- Regional obligations for companies in specific cities to draft a "Company Mobility Plan". Promotion of alternative means of transportation, if certain requirements are met.

Some exemptions might apply in specific business/operational context.

Regulation and subsidy might be subject of modification from government with no prior notice. Get in touch with your Ayvens consultant to get an ad-hoc study.





EV maturity scoring 21/100



Powertrain mix

All market new vehicles registrations 2022

0,5% BEV 0,2% PHEV 2,5% HEV 4,8% Petrol 2% Diesel 90% Other





0,03% BEV & PHEV
0,11% HYBRID
45% Alt fuel
5% Petrol
48% Diesel
1,86% Other



Growth 2022 vs 2021

All market PC

- +195% BEV
- +27% PHEV
- **-2**% ICE

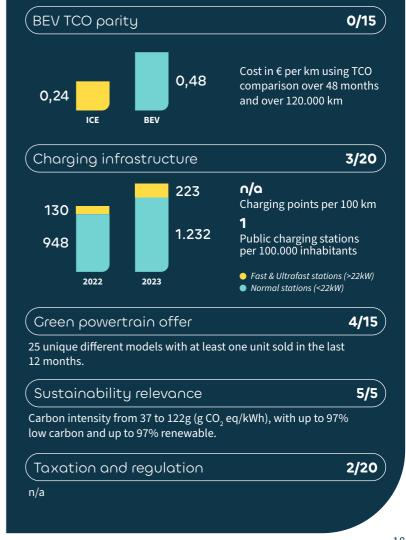
Top 3 BEV

All market PC

- Volvo XC 40
- Nissan Leaf
- 3 BYD Yuan Plus / Atto-3

Top 3 e-LCV

- Peugeot e-Expert
- 2 Citroën e-Jumpy
- Renault Kangoo







EV maturity scoring 27/100



Powertrain mix

All market new vehicles registrations 2022

3,5% BEV 0,5% PHEV 2,5% HEV 73% Petrol 20,1% Diesel 0% Other





0,2% BEV & PHEV 0,5% Hybrid 0% Alt fuel 5,3% Petrol 94% Diesel



Growth 2022 vs 2021
All market PC

83% BEV

70% PHEV **2**% ICE

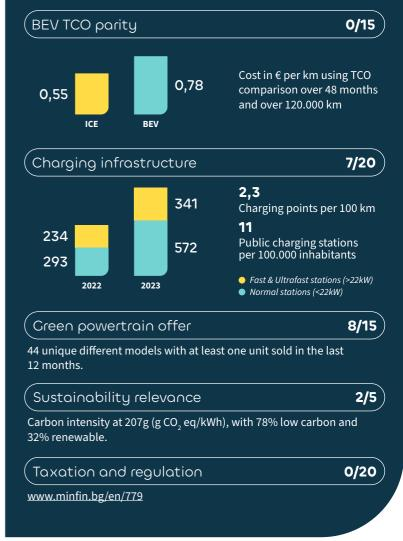
Top 3 BEV

All market PC

- Dacia Spring
- 2 Tesla Model Y
- Mercedes EQS

Top 3 e-LCV

- 1 Toyota Proace Van
- 2 Citroën e-Berlingo Van
- 3 Ford Transit Custom EREV







S4/100



Powertrain mix

All market new vehicles registrations 2022

15% BEV 1% PHEV 6% HEV

78[%] Petrol

O[%] Diesel







18[%] Diesel



Growth 2022 vs 2021

All market PC

- +68% BEV
- **-1**% PHEV
- -12% ICE

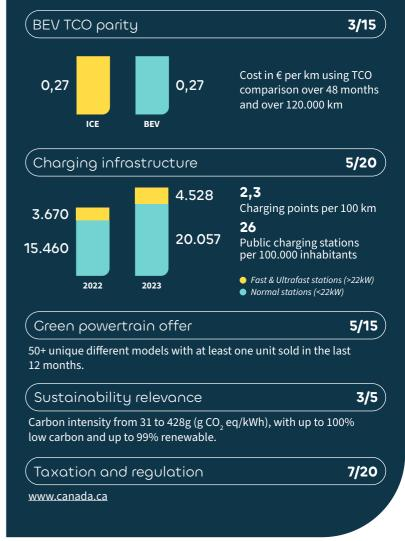
Top 3 BEV

All market PC

- 1 Tesla Model 3
- 2 Tesla Model Y
- Ford Mustang Mach-E

Top 3 e-LCV

- Ford F150 Lightning
- 2 Rivian R1T
- Ford e-Transit



L◆I Canada

Taxation and regulation

7/20



Registration tax & ownership benefits

- Federal EV Incentive programs available. iZEV for light duty and passenger vehicles up to \$5.000 (limits apply). iMHZEV for Class 2 to Class 8 trucks ranging from \$10.000 to \$200.000 (limits apply).
- The Provinces of BC, QC, NB, NL, NT, NS, YT, and PE offer EV incentives for passenger vehicles and light trucks. These incentives are stackable on top of the Federal incentive.



Employee benefit

n/a



EV infrastructure subsidy

n/a



Company tax benefit

n/a



Purchase subsidy

n/a



Regulation

n/a



All market new vehicles registrations 2022



EV maturity scoring 21/100



EV adoption 7/25 **Powertrain mix**

0,4% BEV **0,2**% PHEV 1,8% HEV **96,5**%ICE



BEV PHEV **0,1**% HEV 99,6% ICE





All market PC

- +9% BEV
- +89% PHEV
- **+2**% ICE

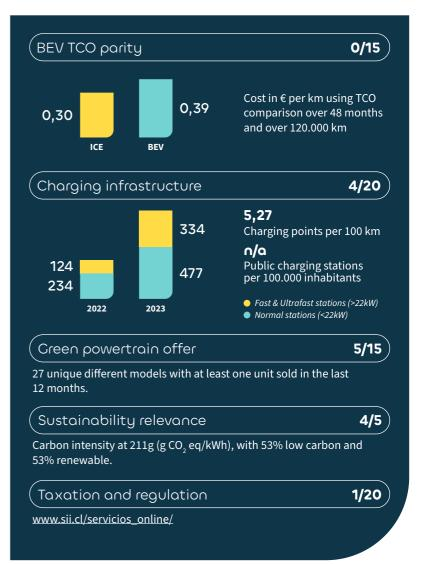
Top 3 BEV

All market PC

- 1 KIA Niro
- 2 MG Marvel R
- 3 MG ZS

Top 3 e-LCV

- 1 Maxus EV30 / e-Deliver 3
- 2 n/a
- 3 n/a



Colombia



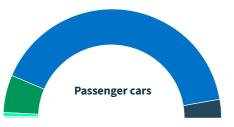
EV maturity scoring 26/100



Powertrain mix

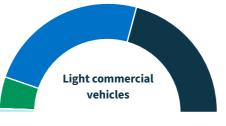
All market new vehicles registrations 2022

1% BEV
1% PHEV
11% HEV
81% Petrol
6% Diesel
0% Other





1,2% BEV & PHEV 0,3% Hybrid 9,2% Alt fuel 48% Petrol 42% Diesel





Growth 2022 vs 2021

All market PC

- +153% BEV
- **+42**% PHEV
- **-2**% ICE

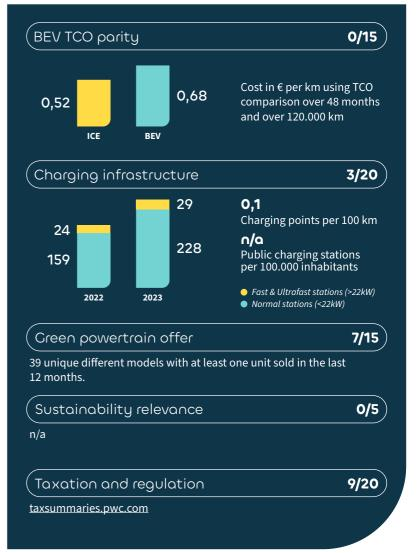
Top 3 BEV

All market PC

- BYD Yuan Pro
- 2 Mini Cooper
- 3 Audi E-Tron

Top 3 e-LCV

- 1 Dongfeng Ven E-Cargo 1T
- 2 Dongfeng Rich
- 3 BYD T3



Colombia

Taxation and regulation

9/20



Registration tax & ownership benefits

• Road Tax calculation is based on the list price, and it can vary from 1,5% to 3,5%. BEVs have a reduced percentage amounting to 1%.



Employee benefit

n/a



EV infrastructure subsidy

• Mandatory connections for new habitational projects.



Company tax benefit

- Consumption tax is set between 8% and 16% of the list price of the vehicle.
- In terms of company Tax benefit, the operational lease grant (100% deductibility) on the lease installment and the related services (maintenance, tyres, gasoline, etc.).
- Reduced VAT for Bevs, PHEV and HEV is 5%. (19%.).
- For FSL the VAT is calculated depending on the monthly fee and the car price (between 7% to 9%).



Purchase subsidy

n/a



Regulation

- Environmental Mobility Restrictions in main cities except Evs, PHEVs and Mild Hybrid.
- For BEVs there is a 10% discount on SOAT (Mandatory Transit Accidents Insurance TPL).





EV maturity scoring 28/100

EV adoption 10/25

Powertrain mix

All market new vehicles registrations 2022

3,1% BEV 1,9% PHEV 18,6% HEV 51,4% Petrol 20,8% Diesel 4,1% Other



4% BEV & PHEV
0% Hybrid
1,5% Alt fuel
2,1% Petrol
92,3% Diesel



Growth 2022 vs 2021

All market PC

+1% BEV

+110% PHEV

-10% ICE

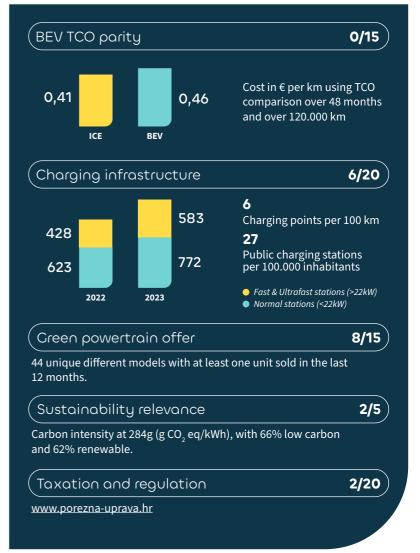
Top 3 BEV

All market PC

- Tesla Model Y
- 2 Dacia Spring
- 3 Renault Megane

Top 3 e-LCV

- 1 Opel/Vxh. Combo-e Cargo
- 2 Opel/Vxh. Vivaro-e
- Peugeot e-expert





Taxation and regulation

2/20



Registration tax & ownership benefits

- No excise duties for electric vehicles.
- Exemption from special environmental tax for electric vehicles.



Employee benefit

n/a



EV infrastructure subsidy

n/a



Company tax benefit

n/a



Purchase subsidy

- Incentive scheme (last subsidy published in 2022, limited funds):
- €9.291 for BEVs
- €5.309 for PHEVs (max 40% of the vehicle price). There is a 12 month deadline to purchase the vehicle and submit a grant request. The vehicle must be kept two years.



Regulation

n/a

Czech Republic



EV maturity scoring 29/100



Powertrain mix

All market new vehicles registrations 2022

BEV 1.9% PHEV **2,5**% HEV 66[%] Petrol 25[%] Diesel 2.5% Other



B2B main players





Growth 2022 vs 2021

All market PC

+70% BEV

PHEV

-4% ICE

Top 3 BEV

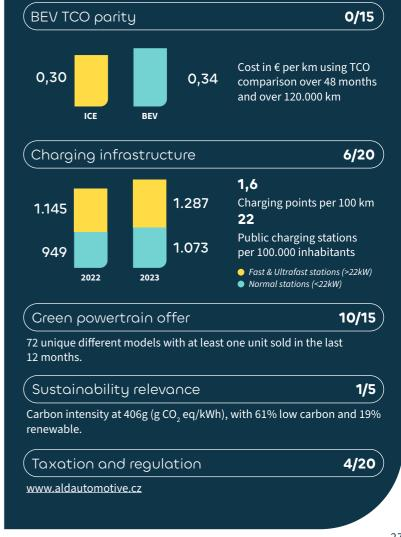
All market PC

- 1 Škoda Enyag
- 2 Tesla Model Y
- 3 Hyundai Kona

Top 3 e-LCV

All market I CV

- Ford E-Transit
- 2 VW ID.BUZZ Cargo
- Renault Kangoo BEV





Czech Republic

Taxation and regulation



Registration tax & ownership benefits

- BEVs and FCEVs emitting ≤ 50g CO₃/km exempt from registration charges (with a special number plate). BEVs and HEVs exempt from road tax. Vehicles emitting ≤ 50g CO₂/km exempt from road toll.
- Reduction of the depreciation period for charging stations for electric vehicles from 10 to five years (wallboxes and standalone charging stations).
- Accelerated depreciation for BEVs and PHEVs below 50g CO₂/km.



Employee benefit

• Tax reduction from 0,5-1% for BEVs and PHEVs used for private purposes.



EV infrastructure subsidy

• Support from the Ministry of Transport for the development of charging infrastructure.



Company tax benefit

 Road tax exemption for alternatively powered vehicles (ie BEVs, HEVs, FCEVs, CNG, LPG, and E85).



Purchase subsidy

• Purchase incentive for low- and zero-emission vehicles by state and local government bodies.



Regulation

- The highway toll exemption for vehicles with CO₂ emission level lower than 50 g/km (In 2023: yearly ticket price 1.500 Kč).
- Vehicles with the special registration number (ELX XX XX) can park for free or with a reduction in the big cities.





60/100

EV adoption 15/25

Powertrain mix

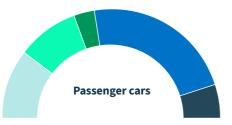
All market new vehicles registrations 2022

21% BEV 18% PHEV 6% HEV

45% Petrol

10[%] Diesel

O[%] Other





B2B main players

8,5% BEV & PHEV **2**% Hybrid **0**% Alt fuel

6% Petrol

84[%] Diesel



B2B main players

Growth 2022 vs 2021

All market PC

- +24%BEV
- **-34**% PHEV
- **-28**% ICE

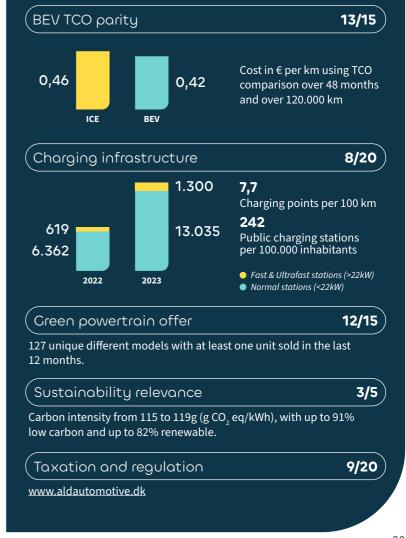
Top 3 BEV

All market PC

- Škoda Enyaq iV
- 2 VW ID.4
- 3 Tesla Model Y

Top 3 e-LCV

- Mercedes-Benz Vito
- 2 Citroën Jumpy
- Maxu e-Deliver 3



E Denmark

Taxation and regulation

9/20



Registration tax & ownership benefits

- · Zero-emission vehicles:
- Pay 40% of the registration tax
- Additional kr. 165.000 registration tax deduction
- kr. 900 deduction of taxable value per kWh battery capacity (max 45 kWh)Low-emission vehicles (emitting < 50g CO₃/km):
- 55% of the registration tax
- Additional kr. 47.500 registration tax deduction
- kr. 900 deduction of taxable value per kWh battery capacity (max 45 kWh)
- Taxes on ownership are based on CO₂ emissions.
- Zero-emission cars and cars with CO₂ emissions of max 58g/ km pay the minimum semi-annual tax rate of kr. 370.



Company tax benefit

- LCVs above 3.000 kg have a fixed registration taxation fee. This
 means that these vehicles are exempt from the additional CO₂
 supplement of kr. 253 per gram of CO₂ /km.
- Extra basic taxation deduction of kr. 78,750.



Employee benefit

n/a



EV infrastructure subsidy

 The value of a charging stand/charging outlet provided together with a company car (at the employee's residence) is not taxed.



Purchase subsidy

- The legislation put in place at beginning of 2021 favours the choice of EV's and PHEV's with CO₂ emission < 50 g/km, especially premium PHEV.
- However the PHEV taxation will slowly increase making PHEV gradually becoming more expensive.
- Taxation for BEVs will remain stable until 2026.



Regulation

• BEVs benefit of parking for free exempt in several cities, with a limit of kr. 5.000 yearly per vehicle.

Some exemptions might apply in specific business/operational context.

Regulation and subsidy might be subject of modification from government with no prior notice. Get in touch with your Ayvens consultant to get an ad-hoc study.





26/100

EV adoption 10/25

Powertrain mix

All market new vehicles registrations 2022

O[%] BEV

O[%] PHEV

42[%] Petrol

HEV

15[%] Diesel

43% Other





B2B main players

1,5% BEV & PHEV **0,9**% Hybrid

O[%] Alt fuel

5,1% Petrol

92[%] Diesel



Growth 2022 vs 2021

All market PC

+42% BEV

+102% PHEV

+1% ICE

Top 3 BEV

All market PC

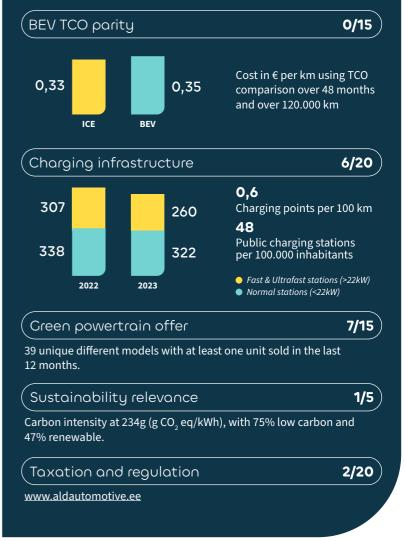
Škoda Enyaq

2 KIA Niro

3 Nissan Leaf

Top 3 e-LCV

- 1 VW ID.BUZZ Cargo
- Peugeot e-Partner
- 3 Toyota Proace City Van



Estonia

Taxation and regulation

2/20



Registration tax & ownership benefits

- 50% VAT deductible.
- NEW registration tax expected in 2024.



Employee benefit

n/a



EV infrastructure subsidy

n/a



Company tax benefit

n/a



Purchase subsidy

- New M1 BEVs and FCEVs (purchase and leasing):
- €5.000/vehicle for individuals
- €4.000/vehicle for legal persons



Regulation

n/a





EV maturity scoring 62/100

EV adoption 16/25

Powertrain mix

All market new vehicles registrations 2022

14% BEV 16% PHEV 25% HEV

19% Petrol 5% Diesel 20% Other



6,4% BEV & PHEV
3% Hybrid
0,1% Alt fuel
0,9% Petrol
90% Diesel



Growth 2022 vs 2021

All market PC

- +43%BEV
- **-20**% PHEV
- **-31**% ICE

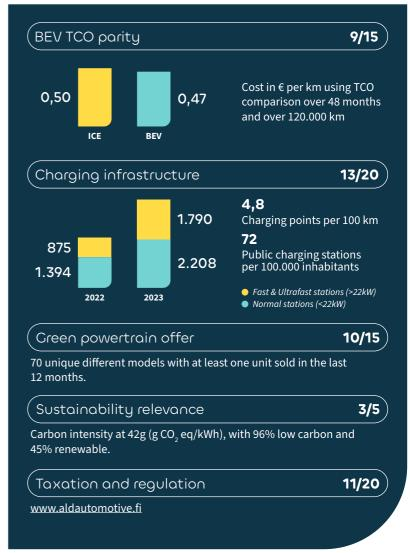
Top 3 BEV

All market PC

- Tesla Model Y
- 2 VW ID.4
- 3 Škoda Enyaq

Top 3 e-LCV

- 1 Toyota Proace City Van
- 2 Opel/Vxh. Combo-e Cargo
- 3 Citroën e-Berlingo Van



+ Finland

Taxation and regulation

11/20



Registration tax & ownership benefits

 Zero-emission passenger cars are exempt from registration tax as of October 1st 2021.



Employee benefit

- Users will be able to charge BEVs and PHEVs at the workplace and at public charging points tax-free. The tax value of on-the-job charging is currently €30 per month. This benefit will also be valid for a limited period, 2021-2023.
- BIK benefits for drivers will remain unchanged 2022 2025, being reduced for:
- BEV, unlimited benefit €290 per month
- BEV, limited benefit €170 per month
- PHEV or gas car < 100 g/km, unlimited benefit €145 per month
- PHEV or gas car < 100 g/km, limited benefit €85 per month
- PHEV or gas car > 100 g/km, unlimited benefit €60 per month
- HEV or MHEV, < 100 g/km unlimited or limited benefit €85 per month
- Hydrogen vehicle, 0 g/km, unlimited or limited benefit €170 per month



Company tax benefit

- Tax deduction of €170 per month from taxable value (income tax) for BEVs (2021-2025).
- Charging of electric vehicles at a workplace is exempt from income tax (2021-2025).



Purchase subsidy

- Scheme dedicated to private individuals amounting to €2.000 for a BEV priced below €50.000 threshold.
- e-LCV subsidy scheme applies for both private individuals and companies amount up to €6.000. Limit of 5 e-LCV purchase or lease per companies.



EV infrastructure subsidy

- 30 % subsidy for building > 11 kW public charging stations and 35 % subsidy for building > 22 kW fast charging stations.
- Public charging is supported by €750 per operative charging station. Companies can apply between 2022-2023.
- With the Limited Car Benefit, employees driving a company car or their own car, can have their charging costs paid for by their employer, at the workplace or at public charging points.
- Charging at home is not paid for by the employer.
- It is tax free for the driver. The benefit depends on whether or not the employer wants to pay for it.



Regulation

- Government is supporting companies to provide bikes as mobility solution to employee's.
- Employee can also be offered (limited value) tickets for public transportation, travels between home and work.
- Low-CO₂ emission cars can receive a 50% discount for parking in roadside places in Helsinki city.





EV maturity scoring 60/100

EV adoption 14/25

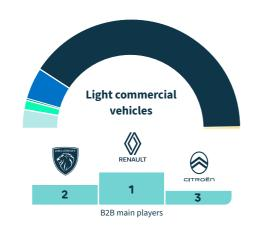
Powertrain mix

All market new vehicles registrations 2022

13% BEV 8% PHEV 22% HEV 37% Petrol 16% Diesel



5,8% BEV & PHEV 2,7% Hybrid 0,8% Alt fuel 9,3% Petrol 81% Diesel



Growth 2022 vs 2021

All market PC

- +25% BEV
- -10% PHEV
- **-13**% ICE

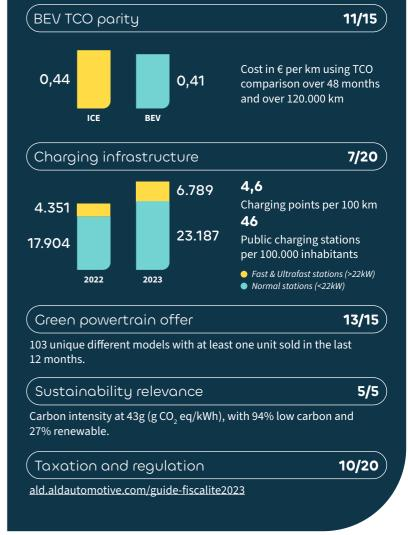
Top 3 BEV

All market PC

- Peugeot e-208
- 2 Dacia Spring
- 3 Tesla Model 3

Top 3 e-LCV

- Renault Kangoo
- 2 Citroën e-Jumpy
- Peugeot e-Expert



France

Taxation and regulation

10/20



Registration tax & ownership benefits

- BEVs, FCEVs, and PHEVs (with a range of > 50km) are exempt from the malus and mass-based malus.
- Regions provide an exemption on the registration tax (either total or 50%) for alternatively powered vehicles (ie electric, HEVs, CNG, LPG, and E85).



Employee benefit

Company tax benefit (for passenger cars only):
 A reduction of 50% on the benefit-in-kind (BIK) tax until end 2024. The amount of this allowance is capped at €1.800 per year.



EV infrastructure subsidy

 No more incentives regarding installation of office chargers for coporates/fleets, except if the chargers are made public.



Company tax benefit

Company tax benefit (for passenger cars only):
 Exemption from CO₂-based tax component ('TVS') for vehicles emitting < 60g CO₂/km (apart from diesel vehicles).



Purchase subsidy

- Bonus 2023 for a new BEV or FCEV (Hydrogen):
- Passenger cars: €3.000 for legal persons if vehicle ≤ €47.000 and weight <2,4 tons
- LCVs: €4.000 maximum, regardless of price



Regulation

- Traffic regulation in main cities during pollution peak (Crit'air) and LEZ.
- New quotas of low emissions cars to be considered in the renewals starting form 2022 (Fleets >= 100 vehicles)
- Ban on sales of vehicles emitting more than 123 g/km CO₂ in 2030. ICE car sales banned by 2035.
- Regarding Mobility, Companies must ensure and facilitate the mobility of all the employees if the company employees more than 50 employees.
- Significant network and availability of public Shared Mobility Means (carsharing, bikesharing...)





EV maturity scoring 60/100

EV adoption 15/25

Powertrain mix

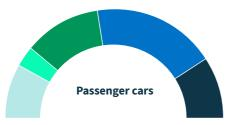
All market new vehicles registrations 2022

16% BEV PHEV

23% HEV

36[%] Petrol

18[%] Diesel





7.9% BEV & PHEV **0,7**% Hybrid **1,2**% Alt fuel

4,5% Petrol 86[%] Diesel





Growth 2022 vs 2021

All market PC

- +32% BEV
- +12% PHEV
- -11% ICE

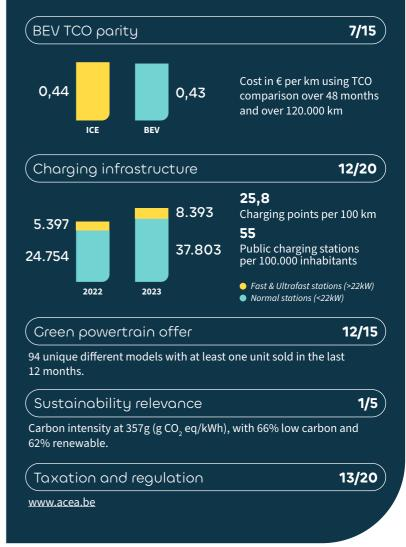
Top 3 BEV

All market PC

- 1 Tesla Model Y
- 2 VW ID.4
- 3 VW ID.3

Top 3 e-LCV

- Mercedes eVito Van
- Mercedes eSprinter Van
- 3 VW ID.BUZZ Cargo



Germany

Taxation and regulation

13/20



Employee benefit

The car tax benefit is valid until 2030.

- For BEVs and PHEVs procured from January 2020 to December 2030, the monetary advantage should be reduced to 50% of the gross list price.
- BEVs with a list price below €60.000 receive an additional reduction to 25% of the gross list price.
- For PHEVs, there is the restriction that the car must have a range of 60 km, or the CO₂ emission is less than 50 g/km. Requirements are becoming more stringent over time.



Company tax benefit

- Reduction of the taxable amount for BEVs and PHEVs (from 0,5-1% of the gross catalogue price per month).PHEVs must meet further requirements, which become more stringent over time.
- Additional reduction of taxable amount for BEVs with a gross list price up to €60.000 (0,25-1% of the gross catalogue price per month).



Registration tax & ownership benefits

 10 year exemption for BEVs and FCEVs registered until December 31st 2025. Exemption granted until December 31st 2030.



EV infrastructure subsidy

- Cost-free charging of privately driven electric vehicles at your employer is tax-exempt until 2030.
- There are local subsidies on a regional basis.
- A greenhouse gas reduction quota ("THG-Quote") can be applied for all BEV which means €100-300 per BEV per year.



Purchase subsidy

The subsidy for new electric cars was stopped for companies.
 From September 1st 2023, only private individuals are able to apply for funding.



Regulation

- Significant amount of players in carsharing; ridesharing; ridehailing; e-scooter, focused on bigger cities > 100.000 inhabitants.
- Benefits such as reserved parking spots depending on region. Additional subsidies are possible in federal states and emissionpolluted cities and regions, but these subsidies cannot be combined with state subsidies.
- Support programmes for the e-LCVs of craftsmen in certain federal states.

E Creece



EV maturity scoring 43/100

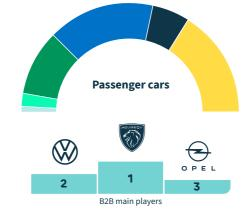
EV adoption 8/25

Powertrain mix

All market new vehicles registrations 2022

2% BEV
4% PHEV
19% HEV
32% Petrol
11% Diesel

32% Other







Growth 2022 vs 2021

All market PC

- +40% BEV
- **+11**% PHEV
- **-7**% ICE

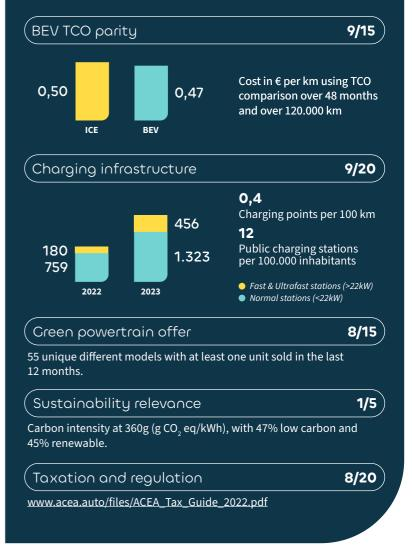
Top 3 BEV

All market PC

- Tesla Model Y
- 2 Tesla Model 3
- 3 Volvo XC40

Top 3 e-LCV

- Mercedes eVito Van
- 2 Ford E-Transit
- 3 Maxus EV30 / e-Deliver 3



E Creece

Taxation and regulation

8/20



Registration tax & ownership benefits

- 75% reduction in registration tax (RT) for PHEVs up to 50g CO₃/km.
- 50% reduction in RT for HEVs and PHEVs emitting ≥ 50g CO₂/km.
- HEVs with an engine capacity ≤ 1.549cc and registered before October 31st 2010 are exempt from circulation tax.
- 60% of the circulation tax for HEVs with engine capacity ≥ 1.550cc registered before October 31st 2010.
- Exemption for cars emitting ≤ 90g CO₂/km (NEDC) or 122g (WLTP).
- BEVs are exempt from the personal income presumption system.



Company tax benefit

 Deductible of €40.000 in the NRP for BEVs and PHEVs up to 50g CO₂/km with higher NRP value.



EV infrastructure subsidy

- Companies will are be able to be subsidized for the purchase and installation of smart chargers, provided that they serve purely the company's purposes.
- €500 incentive for installing charging infrastructure for individuals and €400 for companies.
- Additional corporate incentives for the installation of charging infrastructure.



Purchase subsidy

- 30% cashback on NRP for BEVs, with a max cashback of €8.000.Extra €1.000 if a car of ≥ 10 years is scrapped, or the buyer is ≤ 29 years old.
- 40% cashback on NRP for BEV taxis, with a max cashback of €17.500. Extra €5.000 for scrapping the old taxi, which is mandatory.



Employee benefit

 Exemption of the benefit-in-kind tax for BEVs and PHEVs emitting ≤ 50g CO₂/km(NEDC or WLTP) with a net retail price (NRP) ≤ €40.000.



Regulation

- Free circulation to the centre of Athens and free pass to priority bus lane for BEVs and PHEVs with ${\rm CO_2}$ below 50 g/km.
- BEV benefits:
- Free parking.
- Reserved parking spots.
- No parking fees and free entrance to the citycentre.
- New regulation for business fleets:
- January 1st, 2024 and onwards: 25% of new PC registrations has to be PHEV or BEV.
- January 1st, 2026 and onwards: 1/3 of new PC registrations need to be BEV.
- January 1st, 2035 and onwards: All new PC and LCV registrations need to be BEV.





40/100

EV adoption 11/25

Powertrain mix

All market new vehicles registrations 2022

3% BEV 3% PHEV 27% HEV 29% Petrol 9% Diesel 29% Other







Growth 2022 vs 2021

All market PC

- +22% BEV
- +16% PHEV
- **-21**% ICE

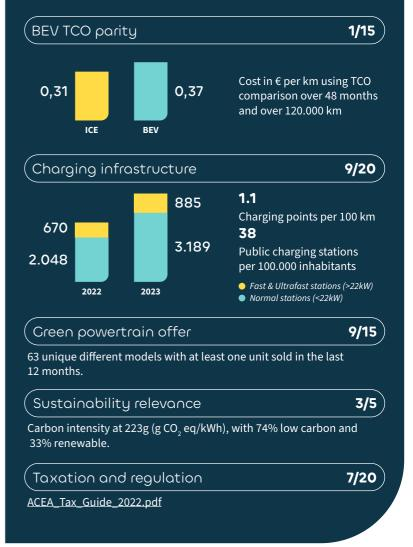
Top 3 BEV

All market PC

- Tesla Model Y
- 2 Tesla Model 3
- 3 Volvo XC40 BEV

Top 3 e-LCV

- 1 Opel/Vxh. Vivaro-e BEV
- Mercedes eSprinter Van
- Fiat E-Ducato BEV



Hungary

Taxation and regulation

7/20



• Tax exemption for BEVs and PHEVs.



Employee benefit

n/a



EV infrastructure subsidy

n/a



• Tax exemption for BEVs and PHEVs.



Purchase subsidy

n/a



Regulation

- Free parking in public places in numerous towns.
- Traffic allowance during smog alerts.

Some exemptions might apply in specific business/operational context.

 $Regulation\ and\ subsidy\ might\ be\ subject\ of\ modification\ from\ government\ with\ no\ prior\ notice.\ Get\ in\ touch\ with\ your\ Ayvens\ consultant\ to\ get\ an\ ad-hoc\ study.$





EV maturity scoring 23/100

EV adoption 6/25

Powertrain mix

All market new vehicles registrations 2022

2[%] BEVO[%] PHEV

O[%] HEV

68[%] Petrol **30**[%] Diesel

O[%] Other



B2B main players

2

O,0%BEV & PHEV
O,0%Hybrid
n/a Alt fuel
n/a Petrol
n/a Diesel



Growth 2022 vs 2021

All market PC

+82% BEV

+76% PHEV

+12% ICE

Top 3 BEV

All market PC

1 Tata Nexon

2 MG EZS

3 Mahindra XUV400

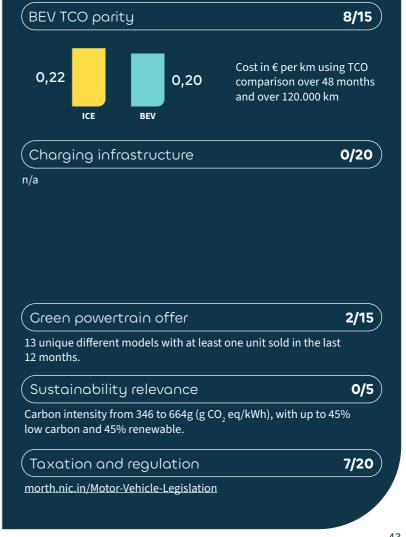
Top 3 e-LCV

All market LCV

1 TATA ACE EV

2 Jupiter JEM TEZ

3 Omega Seiki





Taxation and regulation

7/20



Registration tax & ownership benefits

• Different Road tax for each state, mandating the cost independently and in some cases favouring BEV.



Employee benefit

n/a



EV infrastructure subsidy

n/a



Company tax benefit

n/a



Purchase subsidy

- Introduction of Bharat Stage VI emission.
- Electric Vehicle promotion with incentives on taxes and additional subsidy to BEV.



Regulation

• No ban on ICE vehicles yet established but continuous efforts by Government on electrification. For example, all vehicles used by government will be BEV by 2025.





51/100

EV adoption 14/25

Powertrain mix

All market new vehicles registrations 2022

11% BEV 6% PHEV 15% HEV 23% Petrol 20% Diesel

24% Other





2,2% BEV & PHEV 3,8% Hybrid 0% Alt fuel 1,3% Petrol 93% Diesel



B2B main players

Growth 2022 vs 2021

All market PC

- **+75**% BEV
- **-2**% PHEV
- **-19**% ICE


Top 3 BEV

All market PC

- 1 VW ID.4
- 2 Hyundai Ioniq 5
- 3 Tesla Model Y

Top 3 e-LCV

- 1 Ford E-Transit
- Peugeot e-Expert
- 3 Opel/Vxh. Vivaro-e



Ireland

Taxation and regulation

10/20



Registration tax & ownership benefits

- VRT relief all purchasers:
- The government has continued the reduction in VRT (Vehicle Registration Tax) of up to €5.000 per vehicle, extended until the end of 2025.
- EV's qualify for VRT relief's (purchase tax) of up to €5.000 where the original market value (OMV) of the vehicle is under €40.000, over this amount reliefs are still available but at reduced rates to an upper ceiling of €49.999. Any vehicle with an OMV above this amount does NOT qualify for VRT relief.
- Reduced motor tax rates based on CO₂ emissions table for passenger cars.



Company tax benefit

 There are none for leased vehicles. For company purchased vehicles, there are accelerated capital allowances available.



Employee benefit

- 0% BIK (benefit in kind) for EV's extended beyond 2023, with new bands in play.
- Considering all supports relating to BIK the 0% threshold will now be:
- €45.000 in 2024 (same as presently in 2023)
- €35.000 in 2025
- €20.000 in 2026
- €10.000 in 2027



Purchase subsidy

- €5.000 grant for private buyers issued via the SEAI (Sustainable Energy Authority of Ireland). This is reduced to €3.500 from July 1st 2023.
- There is no longer any additional SEAI grant for corporate buyers of passenger vehicles.
- New Commercial Vehicles can obtain SEAI grants of between €3.800 and €7.600, but this is subject to a rolling 3 year / €200.000 (de minimis state aid) per company.



EV infrastructure subsidy

- A €600 SEAI grant is available towards purchasing and installing a home charger. Now available to any homeowner regardless of if they have an EV or not.
- Introduction of a grant scheme tapered specifically to Apartment owners/management companies, previously apartments were excluded from the €600 grant funding.



Regulation

 Low-emission-zoned proposed for major cities and should to be implemented by 2026.
 Reduced by 50% tolls for BEV.





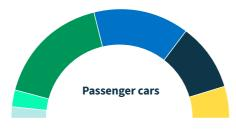
EV maturity scoring 48/100



Powertrain mix

All market new vehicles registrations 2022

3,7% BEV 5,1% PHEV 34% HEV* 28% Petrol 20% Diesel 9,6% Other





3% BEV & PHEV 10,9% Hybrid 4,2% Alt fuel 5,4% Petrol 77% Diesel



B2B main players

Growth 2022 vs 2021

All market PC

- **-27**% BEV
- **-3**% PHEV
- **-16**% ICE

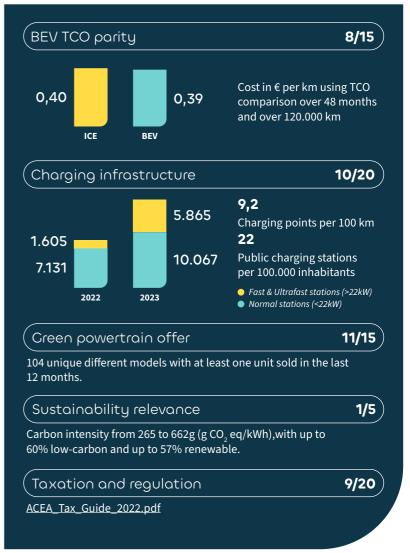
Top 3 BEV

All market PC

- 1 Fiat 500E
- 2 Smart fortwo
- 3 Tesla Model Y

Top 3 e-LCV

- 1 Fiat E-Ducato
- 2 Toyota Proace City
- Fiat Scudo





Taxation and regulation



Registration tax & ownership benefits

- BEVs: five-year exemption from the date of first registration. After this period, 75% reduction of the tax rate applied to equivalent petrol vehicles.
- HEVs: Application of a minimum flat rate (€2,58/kW). Some regions apply discounts on the tax ownership.

Employee benefit



Company tax benefit

n/a



Purchase subsidy

- Starting from 2020, fringe benefit cars emitting up to 60 g/km CO₂ are taxed at a lower rate (25% on conventional parameters related to an average journey and cost per km) compared to the previous taxation (30% applied to all vehicles on the basis of the abovementioned parameters). At the same time, the new legislation introduces different rates based on car emissions.
- Benefit in kind is based on CO₂ emissions' level, to encourage lower CO₂ emissions vehicles as BEVs and PHEVs.
- Specific BIK calculation for vehicles with higher emission levels (between 161-190 g and >190 g CO₂/km).

- 190 million for category M1 vehicles with emissions in the range 0-20g of CO₂/Km (electric) with list price limit of €42.700 (VAT and optional included)*
- 235 million for M1 vehicles with emissions in the range 21-60g of CO₂/Km (plug-in hybrids), with a list price limit of €54.900 (VAT and optional included)*
- 150 million for M1 category vehicles with emissions in the 61-135g of CO₂/Km (low-emission), the list price limit of €42.700 (VAT and optional included).
- * 5% of these amounts are reserved for purchases made by legal entities for commercial car sharing or rental activities.



EV infrastructure subsidy

- For domestic users, a contribution of €1.500 for the purchase and installation price of standard power infrastructures for recharging electric vehicles.
- For condominium Building a contribution of 8.000.



Regulation

- No parking fee for EV and hybrid vehicles in several cities.
- Free entry in LTZ for EV & Hybrid vehicles.
- Companies with more than 100 employees located in cities with more than 50.000 inhabitants must draw up a mobility plan for employees in order to reduce the use of personal/ company cars for the home-office journey.





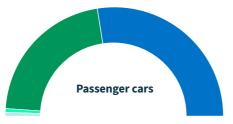
EV maturity scoring 48/100


EV adoption 9/25

Powertrain mix

All market new vehicles registrations 2022

1,5% BEV
1,1% PHEV
42,5% HEV
54,9% Petrol and
Diesel
Own
Other





0,3% BEV & PHEV **99,7**% Hybrid,

Alt fuel,
Petrol and
Diesel



Growth 2022 vs 2021 All market PC

- +291%BEV
- +154%PHEV
- **+89**% ICE

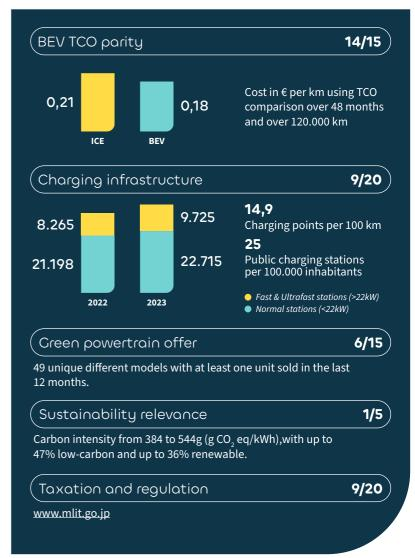
Top 3 BEV

All market PC

- Nissan Sakura
- Nissan Leaf
- 3 Mitsubishi eK X EV

Top 3 e-LCV

- Mitsubishi Minicab-MiEV
- 2 n/a
- 3 n/a







S1/100



Powertrain mix

All market new vehicles registrations 2022

O[%] BEV

O[%] PHEV

O[%] HEV

42[%] Petrol

15% Diesel

42[%] Other





1,4% BEV & PHEV
0% Hybrid
0,3% Alt fuel
4,6% Petrol
94% Diesel



Growth 2022 vs 2021

All market PC

- +80% BEV
- **+79**% PHEV
- **+11**% ICE

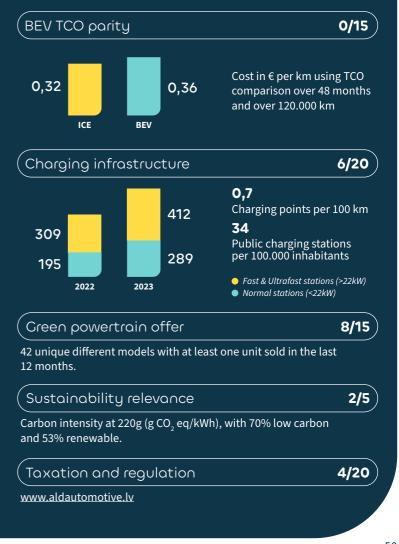
Top 3 BEV

All market PC

- Škoda Enyaq
- 2 VW ID. 4
- 3 Dacia Spring

Top 3 e-LCV

- 1 Citroën e-Jumpy
- Mercedes eSprinter Van
- 3 Citroën Berlingo



= Latvia

Taxation and regulation

4/20



Registration tax & ownership benefits

- Exemption from the registration costs for BEV vehicles (first registration).
- Exemption for M1 vehicles emitting ≤ 50g CO₂/km.



Employee benefit

n/a



EV infrastructure subsidy

n/a



Company tax benefit

• Minimum tax rate (€10) for BEVs.



Purchase subsidy

n/a



Regulation

n/a

Some exemptions might apply in specific business/operational context.

 $Regulation\ and\ subsidy\ might\ be\ subject\ of\ modification\ from\ government\ with\ no\ prior\ notice.\ Get\ in\ touch\ with\ your\ Ayvens\ consultant\ to\ get\ an\ ad-hoc\ study.$



Lithuania



EV maturity scoring 29/100

EV adoption 10/25

Powertrain mix

All market new vehicles registrations 2022

3% BEV 2% PHEV 12% HEV

37% Petrol

9[%] Diesel

37% Other





2[%] BEV & PHEV

O Hybrid
O* Alt fuel

4[%] Petrol

94% Diesel



Growth 2022 vs 2021

All market PC

+18% BEV

+910% PHEV

-23% ICE

Top 3 BEV

All market PC

Dacia Spring

Škoda Envaq

3 Nissan Leaf

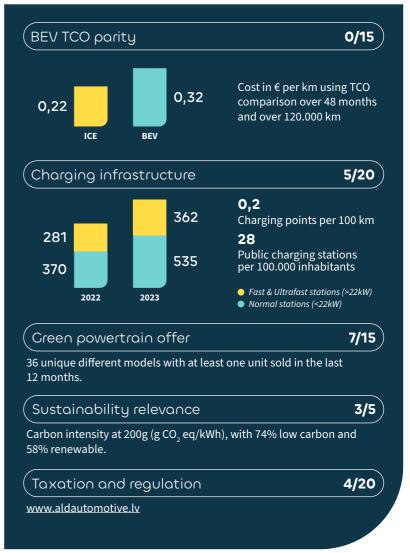
Top 3 e-LCV

All market LCV

1 Toyota Proace City Van

2 Nissan e-NV200

Renault Kangoo



Lithuania

Taxation and regulation

4/2C



Registration tax & ownership benefits

- €4.000 state support for EVs, 100% VAT deductible for EVs price below €50.000.
- ICE PCs 100% VAT deductible from Service part of rental fee.



Employee benefit

n/a



EV infrastructure subsidy

n/a



Company tax benefit

- Purchase incentives (bonus) for vehicles ≤ six months:
 M1 electric vehicle: €4.000.
- Additional €1.000 for scrapping an old diesel or petrol M1, owned for at least 12 months, with a valid MOTMaximum subsidy is €400.000 per company.



Purchase subsidy

n/a



Regulation

n/a

Some exemptions might apply in specific business/operational context.

Regulation and subsidy might be subject of modification from government with no prior notice. Get in touch with your Ayvens consultant to get an ad-hoc study.

Luxembourg



EV maturity scoring 60/100

EV adoption 14/25

Powertrain mix

All market new vehicles registrations 2022

11% BEV 7% PHEV 14% HEV 26% Petro

26% Petrol 16% Diesel 26% Other





4,3% BEV & PHEV **0,1**% Hybrid **0,1**% Alt fuel **2,4**% Petrol

93,1% Diesel



Growth 2022 vs 2021

All market PC

- +44% BEV
- -16% PHEV
- **-15**% ICE

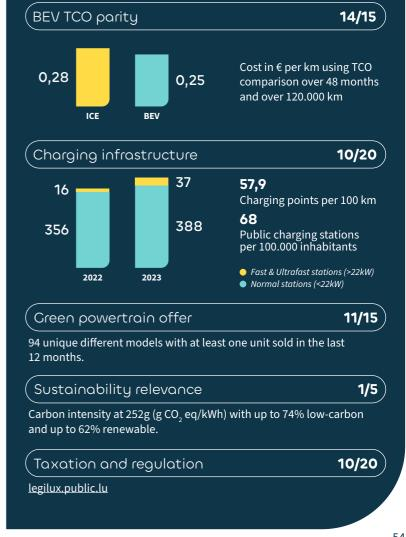
Top 3 BEV

All market PC

- Fiat 500
- 2 Tesla Model Y
- Opel Corsa

Top 3 e-LCV

- 1 VW ID.BUZZ Cargo
- Nissan Townstar Van
- Peugeot e-Partner



Luxembourg

Taxation and regulation

10/20



Registration tax & ownership benefits

- Only 50% of administrative tax.
- Minimum taxe rate of €30 per year for zero-emission vehicles. Government subsidy to the owner of the car (individuals and legal entities of private law-residents or non-residents) of €8.000 for fully electric vehicles: premium included in the quote. The vehicle must be subject to a leasing contract of a minimum duration of 12 months.



Company tax benefit

n/a



Employee benefit

- Monthly benefit in kind from 0.5-1.8% depending on CO₂
- The calculation of the benefit in kind for the driver is taxed based on the powertrain type and CO₂ emissions. With an electric vehicle, the driver takes advantage of a benefit in kind calculated at only 0.5% of the net value of the new vehicle.
- For gasoline vehicles from 1% to 1.7% (depending on CO₂ emissions)
- For diesel vehicles from 1% to 1.8 (depending on CO₂ emissions)
- There will be changes in the calculation of the benefit in kind for 2022 (to be confirmed): currently, the highest BIK is applied for vehicles with CO₂ emissions over 150 g/km - this will be decreased by 20 g to 130 g/km from January 1st 2022 on (new orders).



Purchase subsidy

- BEVs: ≤ 18 kWh: €8.000> 18 kWh: €3.000.
- PHEVs: ≤ 50g CO₂/km: €2.500.



EV infrastructure subsidy

- SMEs can benefit from a subsidy of up to 50% of the costs related to charging stations and up to 60% of the costs related to the connection to the electricity grid. €60.000 for grid connection costs and €40.000 for the other costs related to the deployment per company.
- Subsidy up to €1.200 for the installation of a private charge point (purchase between July 1st 2020 and June 30th 2023) and only for private individuals.



Regulation

- New Tramway for city center. Free public transports. New park & rides to avoid traffic to the city center.
- Regarding Electromobility, 800 public double charging stations (currently 700).

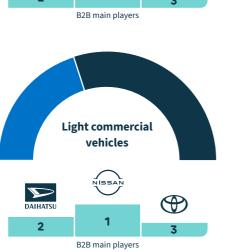
Malaysia



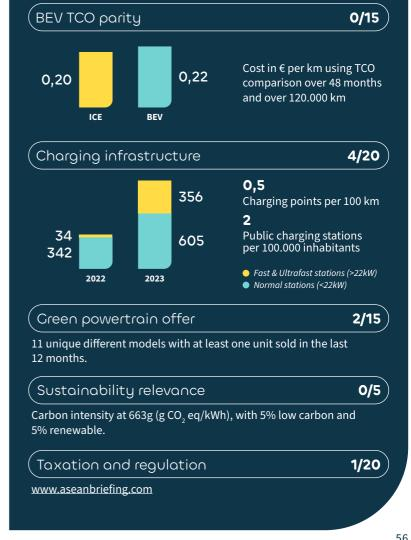
EV maturity scoring



EV adoption 4/25 **Powertrain mix** All market new vehicles registrations 2022 Growth 2022 vs 2021 All market PC **0,5**% BEV +353% BEV **3.5**% PHEV +93% PHEV HEV +38% ICE Petrol **Passenger cars** Diesel Top 3 BEV P All market PC PERODUA 1 BMW iX3 \oplus 2 BMW iX







BEV & PHEV

Hybrid

Alt fuel

40% Petrol

60% Diesel





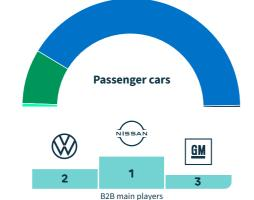
20/100

EV adoption 7/25

Powertrain mix

All market new vehicles registrations 2022

0,3% BEV
1% PHEV
16% HEV
82% Petrol
1% Diesel
n/a Other



1% BEV & PHEV
 0,03% Hybrid
 2% Alt fuel
 80% Petrol
 17% Diesel



Growth 2022 vs 2021

All market PC

- +116%BEV
- -22% PHEV
- **+7**% ICE


Top 3 BEV

All market PC

- 1 Sehol E10X
- 2 Tesla Model Y
- 3 BMW iX

Top 3 e-LCV

- Ford E-Transit
- 2 JAC eSunray
- 3 JAC GML X150/T6



Mexico

Taxation and regulation

5/20



Registration tax & ownership benefits

 Road taxes and Ownership tax exemmptions on hybrids and BEVs.



Employee benefit

• Some roads offers discounts on payments to EV vehicles.



EV infrastructure subsidy

• Supporing scheme vary depending on the regoin, the scheme rules set by the Comisión Federal de Electricidad (CFE).



Company tax benefit

- Incentives for BEV, operational lease grant tax benefits taking full monthly rental as a basis for calculation.
- For alternative powertrains (BEV/PHEV/FCEV/HEV), higher deductable amount to \$250.000.
- Following the latest stimulus law, "Ley de Ingresos de la Federación", the BEV and FCEV are exempted from the new vehicle TAX (ISAN, impuesto sobre automóviles nuevos).



Purchase subsidy

 Vehicles are not required to do periodic technical controls about pollution.



Regulation

- HEV/BEV/PHEV are able to transit daily in Mexico city, even if a pollution phase applies.
- For HEV, PHEVs a and BEVs 20% discounts in urban tools.





EV maturity scoring 12/100

EV adoption 7/25 **Powertrain mix** Growth 2022 vs 2021 All market new vehicles registrations 2022 All market PC **BEV**

PHEV HEV 11% Petrol 89% Diesel



BEV & PHEV Hybrid n/a Alt fuel n/a Petrol 100% Diesel



n/a BEV n/a PHEV n/a ICE

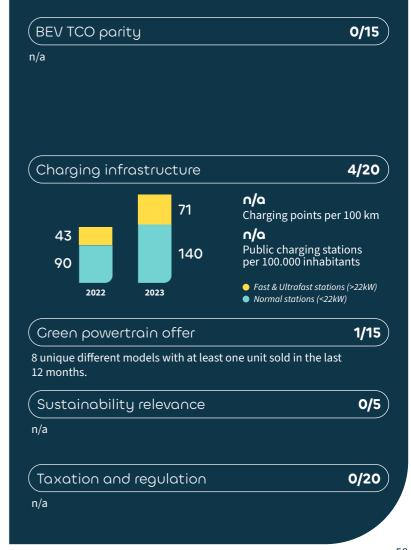
Top 3 BEV

All market PC

- Dacia Spring
- 2 Renault Zoe
- 3 Audi e-tron Quattro

Top 3 e-LCV

- 1 n/a
- 2 n/a
- 3 n/a



Netherlands



EV maturity scoring 68/100

EV adoption 18/25

Powertrain mix

All market new vehicles registrations 2022

17% BEV
 8% PHEV
 18% HEV
 28% Petrol
 1% Diesel

28% Other





0,9% BEV & PHEV
0,5% Hybrid
1,6% Alt fuel
2% Petrol
95% Diesel



Growth 2022 vs 2021

All market PC

- +15% BEV
- **+11**% PHEV
- **-17**% ICE

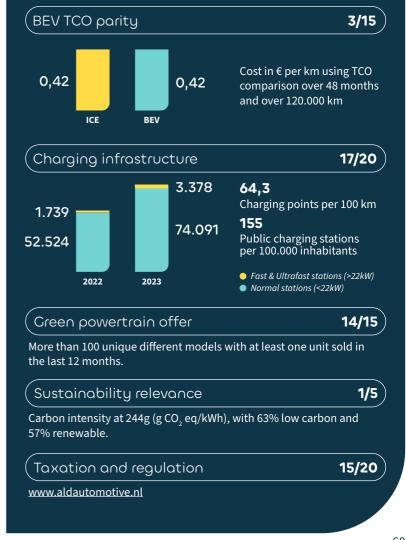
Top 3 BEV

All market PC

- Tesla Model Y
- 2 Volvo XC40
- 3 Renault Megane

Top 3 e-LCV

- Renault Kangoo
- 2 Opel/Vxh. Vivaro-e
- Mercedes eVito Van



Netherlands

Taxation and regulation

15/20



Registration tax & ownership benefits

- Exemption for zero-emission cars.
- 50% tariff for PHEVs.



Employee benefit

 BEV registred in 2023, have a reduced Benefit in Kind. The first €30.000 of catalogue price trigger 16% BIK tax.

The remaining part of catalogue price, if any, is calculated at 22% BIK.



Company tax benefit

- Minimum rate (16%) for zero-emission cars.Cap at €30.000 for BEVs. No cap for hydrogen cars.
- Subsidy scheme (SEPP) for individuals to buy/lease a small or compact.



Purchase subsidy

- Subsidy scheme (SEPP) for individuals to buy/lease a small or compact BEV car, new or used.
- Arbitrary depreciation of environmental investments scheme (Vamil) for FCEV cars or taxis and BEV cars equipped with solar panels.



EV infrastructure subsidy

- Using the Environmental Investment Allowance (MIA), companies can receive an investment deduction of up to 36% of the amount invested into a charging point.
- When residents of a municipality need a charging point, the municipality provides a public charging point free of charge (under certain conditions).
 - Based on the "Klimaat akkoord" on national, country and local levels, various initiatives exist to expand charging infrastructure. The goal is 1.8 million charging points in 2030.
 - Based on the "Klimaat akkoord", measures have been taken to make the energy prices of charging points more transparent and comparable for consumers/users.
 - Investments are made in hydrogen solutions (e.g., buses and garbage trucks) and hydrogen filling stations.
 - Home charge points, paid for by the employer, are not taxed separately but deemed to be included in the fringe benefit on the EV.



Regulation

• Public car sharing widely available.

New Zealand



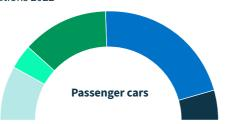
37/100



Powertrain mix

All market new vehicles registrations 2022

16,2% BEV
7,4% PHEV
25,4% HEV
42,5% Petrol
8,5% Diesel
0% Other







0% Hybrid

O[%] Alt fuel

0% Petrol

0% Diesel



Growth 2022 vs 2021

All market PC

+135% BEV

+193% PHEV

-15% ICE

Top 3 BEV

All market PC

1 BYD Yuan Plus / Atto-3 BEV

2 Kia Niro

3 MG EZS

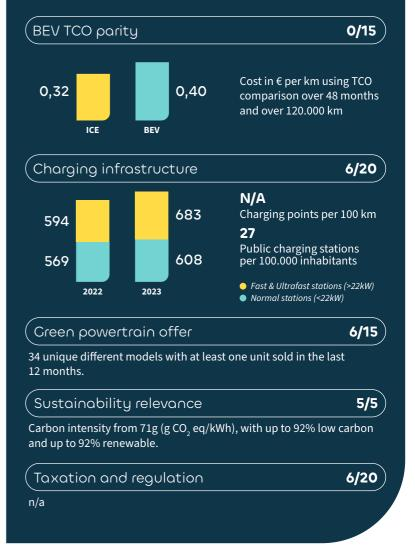
Top 3 e-LCV

All market LCV

1 Maxus EV90 / e-Deliver 9

2 Maxus EV30 / e-Deliver 3

Mercedes eVito Van





Taxation and regulation

5/20



Registration tax & ownership benefits

The Clean Car Discount consists of rebates and fees based on CO₂ emissions for new and used eligible vehicles the first time they are registered in New Zealand. The higher the CO₂ emissions, the greater the fee.
 Road user charges exemption for light elec"tric vehicles extended until March 31st 2024.



Employee benefit

n/a



EV infrastructure subsidy

 The Low Emission Vehicles Contestable Fund has committed co-funding to over 1.200 private and public electric vehicle (EV) chargers.



Company tax benefit

n/a



Purchase subsidy

 The New Zealand Government offers a Clean Car Discount of \$7.015 on new electric vehicles with a Drive Away Price under \$80.000 (including GST and on road cost).



Regulation

n/a





EV maturity scoring 81/100

EV adoption 21/25

Powertrain mix

All market new vehicles registrations 2022

83% BEV

7% PHEV

6[%] HEV

1[%] Petrol

3[%] Diesel





34% BEV & PHEV

O[%] Hybrid O[%] Alt fuel

2[%] Petrol

64[%] Diesel



B2B main players

Growth 2022 vs 2021

All market PC

+22% BEV

-58% PHEV

-23% ICE

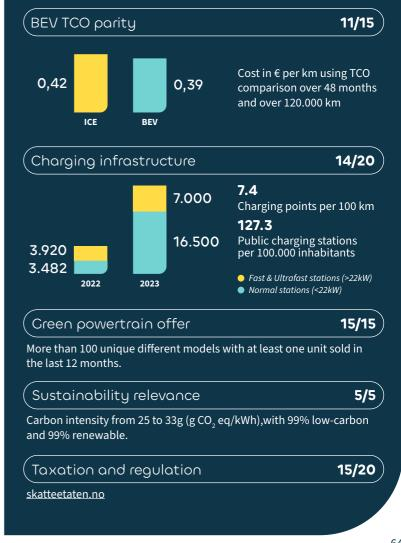
Top 3 BEV

All market PC

- Tesla Model Y
- 2 VW ID.4
- 3 Škoda Enyaq

Top 3 e-LCV

- 1 ProAce
- 2 Proace City
- 3 ID.Buzz Cargo





Taxation and regulation

15/20



Registration tax & ownership benefits

- BEVs are now subject to a weight related registration tax of 12,50 kr per kg exceeding 500kg.
- Wreckage fee of 2.400 kr.
- · Lower road tax for BEVs.



Employee benefit

 No company car benefits for employers driving BEVs any more.



EV infrastructure subsidy

 Local subsidies scheme are in place supporting charging installation. The range is between 5.000 kr to 10.000 kr.



Company tax benefit

n/a



Purchase subsidy

• VAT exemption for BEV purchase, but only for the amount up to 500.000 kr. The amount exceeding 500.000 kr sees 25% VAT.



Regulation

- The scheme that has been granting urban toll exemption in some cities will be gradually phase-out. However BEV will not pay more than 50% of comparable ICE toll.
- Target from government is to sell only zero emission vehicles from 2025.





EV maturity scoring 10/100



EV adoption 4/25

Powertrain mix

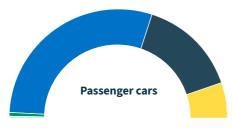
All market new vehicles registrations 2022

BEV

PHEV

HEV

58% Petrol 29[%] Diesel 11% Other





BEV & PHEV Hybrid

Alt fuel

Petrol

96% Diesel



Growth 2022 vs 2021

All market PC

n/a BEV n/a PHEV +40% ICE

Top 3 BEV

All market PC

1 BMW iX

2 Audi e-tron Quattro

Porsche Taycan

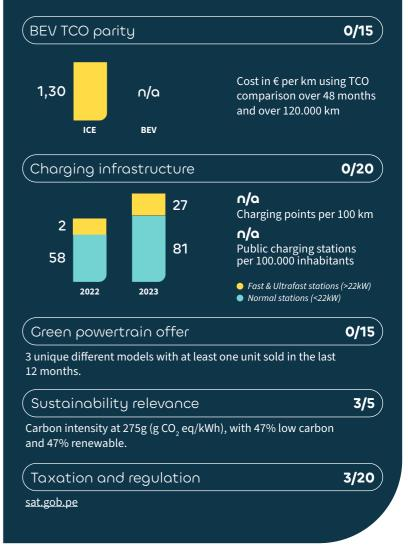
Top 3 e-LCV

All market LCV

BYD T3

2 Voltera

3 Flectron







39/100

EV adoption 9/25

Powertrain mix

All market new vehicles registrations 2022

2% BEV 2% PHEV 22% HEV

33% Petrol

8[%] Diesel

33% Other





2,3% BEV & PHEV **0,2**% Hybrid

0,3% Alt fuel

5,6% Petrol

92[%] Diesel



Growth 2022 vs 2021

All market PC

- +72% BEV
- **+22**[%]PHEV
- **-19**% ICE

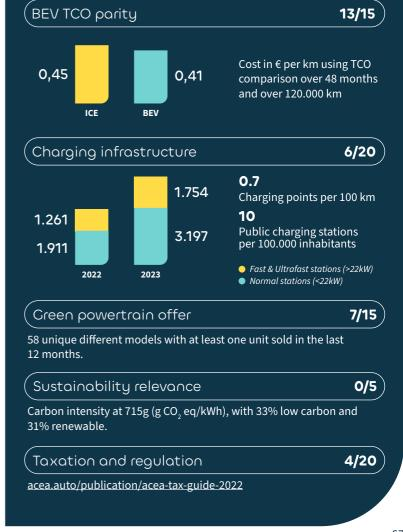
Top 3 BEV

All market PC

- 1 Tesla Model 3
- 2 Tesla Model Y
- 3 KIA EV6

Top 3 e-LCV

- Mercedes eSprinter Van
- 2 Opel/Vxh. Vivaro-e
- Ford E-Transit





Taxation and regulation

4/20



Registration tax & ownership benefits

- Excise tax exemption for BEVs.
- Excise tax exemption for PHEVs up to 2.000cc until end 2029.
- Depreciation:
- up to zł225.000 for BEVs and FCEVs
- up to zł150.000 for vehicles emitting 0-50g CO₂/km
- up to zł100.000 for vehicles emitting > 50g CO₂/km



Employee benefit

 Benefit in kind calculation is based on engine power for ICE and can vary from zł250 to zł400 monthly. For BEV and FCEV it is fixed at level of zł250 monthly.



EV infrastructure subsidy

 Entire budget of scheme supporting the installation of EV public charge infrastructure has been utilized.
 Up to 50% of the eligible costs for hydrogen stations.



Company tax benefit

- Companies can deduct up to the entirety of VAT, depending on the type use of the car (mixed, professional use).
- Lease related fees are tax-deductible to different extend depending on the powertrain. ICE car tax cost limit is set for zł150.000 and for EV the limit amounts to zł225.000.



Purchase subsidy

- Purchase incentives for individuals and legal persons (purchase, leasing):
- Passenger cars: from zł18.750 to zł27.000 for BEVs and FCEVs of a max price of zł225.000.
- LCV: up to zł70.000 for BEVs and FCEVs.



Regulation

- Some cities allow to BEV drivers the usage of Bus lanes.
- In some cities, BEV can benfit of free parking spots.
- Cities can establish Clean Transportation Zones on their territory.





EV maturity scoring **57/100**

EV adoption 11/25

Powertrain mix

All market new vehicles registrations 2022

10% BEV **10**% PHEV

16% HEV

43[%] Petrol

18[%] Diesel





B2B main players

3,6% BEV & PHEV **0,1**% Hybrid

0,2% Alt fuel

0,4% Petrol

95,7% Diesel



Growth 2022 vs 2021

All market PC

+69% BEV

+32% PHEV

-15% ICE

Top 3 BEV

All market PC

Renault Zoe

2 Tesla Model 3

3 Tesla Model Y

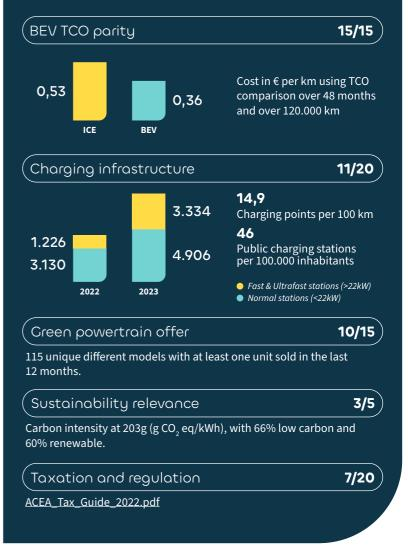
Top 3 e-LCV

All market LCV

Peugeot e-Partner

2 Renault Kangoo

Mercedes Sprinter





Taxation and regulation

7/20



Registration tax & ownership benefits

- Car tax:
- BEVs: complete exemption.
- PHEVs: 75% reduction if range in all-electric mode ≥ 50km and < 50g CO₃/km.
- HEVs: 40% reduction if range in all-electric mode > 50km and CO, emissions ≤ 50g/km.
- Exemption for battery electric vehicles (BEVs).



Employee benefit

n/a



EV infrastructure subsidy

n/a



Company tax benefit

- Autonomous corporate income tax:
- Exemption for BEVs
- Reduction for PHEVs if range in all-electric mode ≥ 50km and CO₂ emissions < 50g/kmVAT deduction for M1:
- 100% for BEVs ≤ €62.500 + VAT
- 100% for PHEVs ≤ €50.000 + VAT



Purchase subsidy

 Private users: €3.000 to buy a new BEV (M1 vehicle), with purchasing price of up to €62.500, limited to one vehicle per person.



Regulation

- City parking free for BEV cars.
- Free parking in several cities in Portugal for BEVs (Lisbon, Beja, Guimarães and others).

Some exemptions might apply in specific business/operational context.

Regulation and subsidy might be subject of modification from government with no prior notice. Get in touch with your Ayvens consultant to get an ad-hoc study.





To maturity scoring 33/100



Powertrain mix

All market new vehicles registrations 2022

9,1% BEV
3,0% PHEV
9,6% HEV
65% Petrol
13,8% Diesel
0% Other









Growth 2022 vs 2021

All market PC

- **+84**% BEV
- **+32**% PHEV
- **-1**% ICE

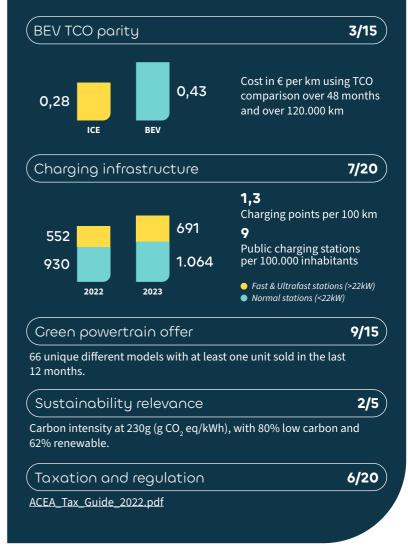
Top 3 BEV

All market PC

- Dacia Spring
- 2 Tesla Model 3
- 3 VW UP!

Top 3 e-LCV

- Maxus EV30
- 2 Nissan e-NV200
- 3 Citroën e-Berlingo Van



Romania

Taxation and regulation

5/20



Registration tax & ownership benefits

• Electric or hybrid cars have a special taxation status.

According to the Fiscal Code, in the case of hybrida, the taxation is reduced by at least 50%, according to the decision of the local council of each municipality, and electric vehicles are exempt from paying the tax. The 50% tax reduction established by the Fiscal Code is the minimum. For example, for hybrid vehicles registered in Bucharest, the discount is 95%.



Company tax benefit

n/a



Employee benefit

n/a



Purchase subsidy

- An eco-voucher of RON 26,000 (€5.200) for the purchase of a plug-in hybrid electric car with CO₂ emissions of 80g or less CO₂/km WLTP; the scrappage of an old car is mandatory.
- An eco-voucher of RON 29.000 (€5,800) for the purchase of a plug-in hybrid electric car with CO₂ emissions of 78g CO₂/km WTLP; the scrappage of two old cars is mandatory.
- An eco-voucher of RON 51,000 (€10.200) for the purchase of a pure electric vehicle; the scrappage of an old car is mandatory. The value of the incentive cannot be more than 50% of the total value of the vehicle.
- An eco-voucher of RON 54.000 (€10.800) for the purchase of a pure electric vehicle; the scrappage of two old cars is mandatory. The value of the incentive cannot be more than 50% of the total value of the vehicle.



EV infrastructure subsidy

• Grants up to €100.000 for the creation of photovoltaic parks and the purchase of electric charging stations.



Regulation

 BEVs, PHEVs and HEVs benefit of free parking in public parkings in the main cities, including Bucharest; Online easy procedure to obtain the digital parking vignette;





EV maturity scoring 14/100



EV adoption 4/25 **Powertrain mix**

All market new vehicles registrations 2022

BEV PHEV HEV 59[%] Petrol 20% Diesel

13% Other



BEV & PHEV Hybrid **12,2** Alt fuel **11,5**% Petrol Diesel



Growth 2022 vs 2021

All market PC

O% BEV

O[%] PHEV

+4% ICE

Top 3 BEV

All market PC

1 BMW iX

2 Hyundai Ioniq 5

3 Hyundai Kona

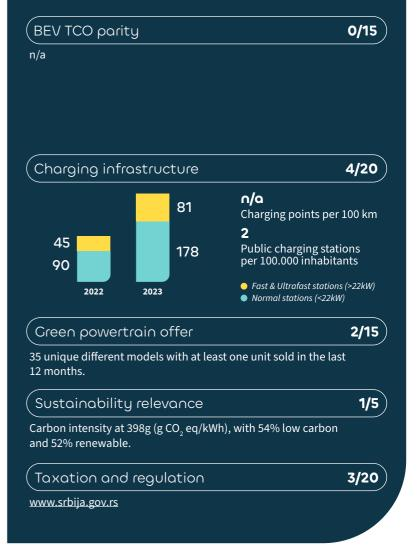
Top 3 e-LCV

All market LCV

Peugeot Expert

2 Renault Kangoo

3 SAIC Motor Maxus FV80







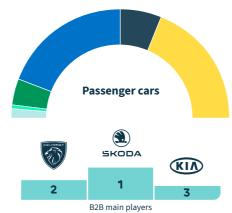
EV maturity scoring 28/100



Powertrain mix

All market new vehicles registrations 2022

1% BEV
 1% PHEV
 14% HEV
 36% Petrol
 11% Diesel
 36% Other







Growth 2022 vs 2021

All market PC

- +30% BEV
- +62% PHEV
- -0,4% ICE

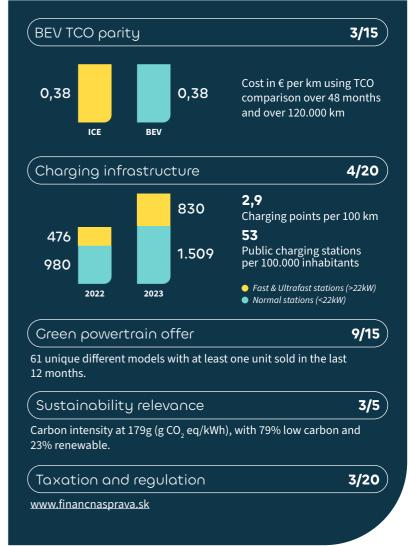
Top 3 BEV

All market PC

- Škoda Enyaq
- 2 Dacia Spring
- 3 Kia EV6

Top 3 e-LCV

- Mercedes eSprinter Van
- 2 Opel/Vxh. Combo-e Cargo
- 3 Opel/Vxh. Vivaro-e





Taxation and regulation

3/20



Registration tax & ownership benefits

- BEV registration is subject to a maximum charge of €33.
- BEVs or PHEVs combined with other fuel types or energy sources, are depreciated for two years.
- Exemption for BEVs.
- 50% for FCEVs and HEVs.



Employee benefit

n/a



EV infrastructure subsidy

n/a



Company tax benefit

 BEVs & PHEVs vehicle can be classified as company asset within the scope of "zero depreciation group of assets". This grants a full depreciation within two years instead of the normal period being four years.



Purchase subsidy

n/a



Regulation

 Soon to be exepcted low emission zones for hybrids/EV- in capital city. EV licence plates are green and start with the letters EL.





EV maturity scoring 33/100





Powertrain mix

All market new vehicles registrations 2022

3% **BEV PHEV** HEV 38[%] Petrol 12[%] Diesel

38% Other



BEV & PHEV Hybrid Alt fuel 1,6% Petrol **88,9**% Diesel



Growth 2022 vs 2021

All market PC

- +34% BEV
- +120% PHEV
- **-19**% ICE

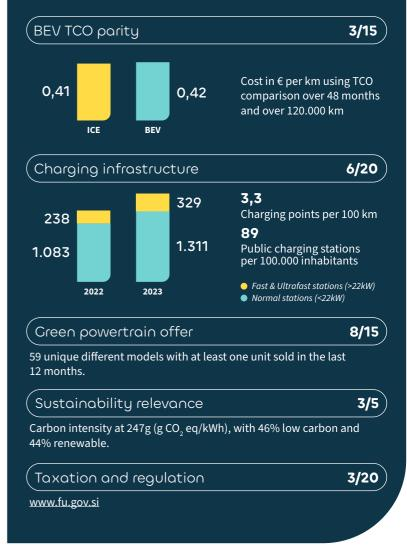
Top 3 BEV

All market PC

- 1 Tesla Model 3
- 2 VW ID.4
- 3 Škoda Enyag

Top 3 e-LCV

- 1 Citroën e-Berlingo Van
- 2 Citroën e-Jumpy
- 3 Maxus FV80



Slovenia

Taxation and regulation

3/20



• Minimum additional tax rate (0,5%) for BEVs.



Employee benefit

• No benefit in kind for BEV.



EV infrastructure subsidy

n/a



Company tax benefit

n/a



Purchase subsidy

Incentive scheme: up to €4.500 for BEVs.



Regulation

n/a





EV maturity scoring 45/100

EV adoption 9/25


Powertrain mix

All market new vehicles registrations 2022

3% BEV 4% PHEV 21% HEV 30% Petrol 12% Diesel 30% Other



B2B main players





Growth 2022 vs 2021

All market PC

- +31% BEV
- **+11**% PHEV
- -19% ICE

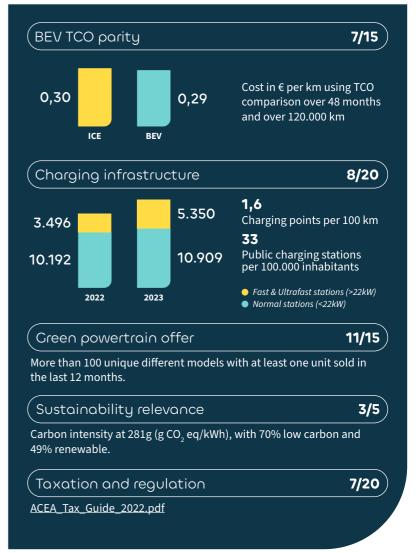
Top 3 BEV

All market PC

- Tesla Model Y
- 2 MG 4
- 3 Fiat 500

Top 3 e-LCV

- 1 Citroën e-Berlingo Van
- 2 Renault Kangoo
- 3 Maxus EV30 / e-Deliver 3





Taxation and regulation

7/20



Registration tax & ownership benefits

- Exemption from 'special tax' for vehicles emitting ≤ 120g CO₂/km.
- Canary Islands: VAT exemption for alternatively powered vehicles (eg BEVs, FCEVs, PHEVs, EREVs, and HEVs) emitting ≤ 110g CO₂/km.
- 75% reduction for BEVs in main cities (eg Barcelona, Madrid, Valencia, Zaragoza, etc).



Company tax benefit

The use of a company car for private purposes is regarded as a payment in kind and included in the calculation of personal income tax:

- 30% reduction for BEVs and PHEVs ≤ €40.000
- 20% reduction for HEVs ≤ €35.000



Employee benefit

n/a



Purchase subsidy

Incentive scheme (MOVES III) in 2021-2023:

- Cars (M1): €4.500-€7.000 for BEVs and FCEVs, and €2.500-€5.000 for PHEVs, for private individuals, depending on whether a vehicle is being scrapped.
- Different incentives for SMEs and large companies (+ MOVES FLOTAS)For more details:
- www.idae.es/ayudas-y-financiacion/para-movilidad-yyehiculos/programa-moves-iii
- www.idae.es/ayudas-y-financiacion/para-movilidad-yyehiculos/programa-moves-flotas



EV infrastructure subsidy

Incentive scheme (MOVES III) in 2021-2023:

- Self-employed, individuals, neighbouring communities, and administration: 70% of the eligible cost.
- Companies and public charging points (power ≤ 50 kW): 35% of the eligible cost for a large, 45% for a medium, and 55% for a small company.
- Companies and public charging points (power > 50 kW):
 30% of the eligible costs. These amounts are increased if the location is in municipalities with less than 5.000 inhabitants.



Regulation

Free parking for BEV in some cities.

- BEV can use reserved traffic lanes in some cities.
- Regulation of traffic in main cities during pollution peak.
 Restricted traffic areas in main cities, except EV i.e.
 Madrid 360 & Barcelona ZBE.





EV maturity scoring 65/100

EV adoption 20/25

Powertrain mix

All market new vehicles registrations 2022

27% BEV **19**% PHEV

7% HEV

18[%] Petrol 10[%] Diesel

19% Other



2 1 3
B2B main players

15,3% BEV & PHEV 0% Hybrid 1,8% Alt fuel 2,8% Petrol

Diesel

80%



Growth 2022 vs 2021

All market PC

- +65% BEV
- **-15**% PHEV
- **-29**% ICE

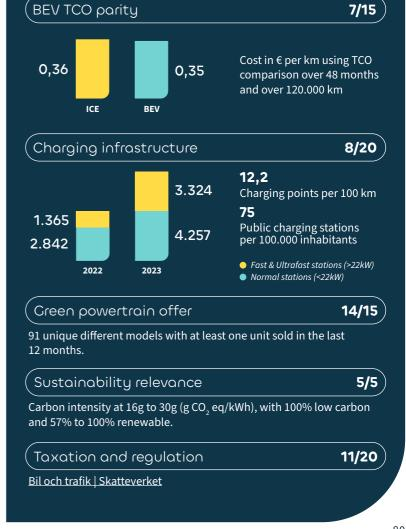
Top 3 BEV

All market PC

- Tesla Model Y
- 2 Volvo XC40
- 3 VW ID.4

Top 3 e-LCV

- Toyota Proace Van
- 2 Renault Kangoo
- Ford E-Transit



Sweden

Taxation and regulation

11/20



Registration tax & ownership benefits

 Low annual road tax (360 kr) for zero-emission vehicles and PHEVs.



Employee benefit

- The private use of a company car is taxed on benefits.
 For some cars, there is a permanent tax reduction of the benefit value. The reduction is a fixed amount based on the environmental technology:
- BEVs and FCEVs: 350.000 kr
- PHEVs: 140.000 kr

The taxable benefit value is based on the new car price and reduced by the relevant amount. The discount may not exceed 50% of the car price.



Company tax benefit

- The lower road tax and reduction in taxable list price described above for EVs/PHEVs/CNG
- Vehicles benefits the company through lower employer taxes on drivers, BIK compared to diesel/petrol vehicles.



Purchase subsidy

Since November 2022 no Subsidy amount from the Government for Electric vehicles.



EV infrastructure subsidy

- 50% tax deduction (max 15.000 kr) for households installing a charging box at home for an electric car.
- Ladda bilen grant for the installation of AC charging for residents in apartment buildings.



Regulation

 As of 2020, municipalities can exempt vehicles with high emissions from specific areas. Only pre-EU5 vehicles are so far denied from certain streets in Stockholm. Furthermore, there are plans to expand this so that only EVs/fuel cell/CNG vehicles are allowed to enter. The regulations will be gradually implemented between 2024 and 2026.

Switzerland



EV maturity scoring 54/100

EV adoption 14/25

Powertrain mix

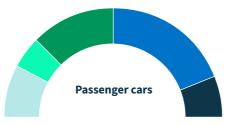
All market new vehicles registrations 2022

16% BEV **9**% PHEV

25% HEV

38% Petrol 12% Diesel

O[%] Other





B2B main players

5,4% BEV & PHEV **0,3**% Hybrid

1,2% Alt fuel

5,2% Petrol

88[%] Diesel



Growth 2022 vs 2021

All market PC

+4% BEV

-1% PHEV

-7% ICE

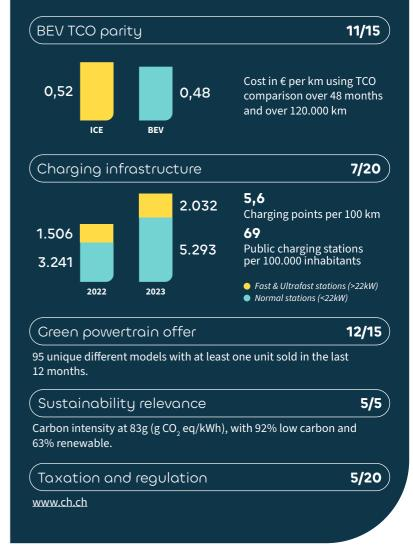
Top 3 BEV

All market PC

- Tesla Model Y
- 2 Tesla Model 3
- 3 Škoda Enyaq

Top 3 e-LCV

- 1 Renault Master Z.E.
- 2 Renault Kangoo Z.E.
- Ford Transit



Switzerland

Taxation and regulation

5/20



Registration tax & ownership benefits

- Electric cars are exempt from the automobile tax.
- Various cantons reduce or exempt the traffic tax over a certain period, depending on the fuel consumption (CO₂/km).



Employee benefit

n/a



EV infrastructure subsidy

 Various cantons and municipalities contribute to the installation costs for electromobility.



Company tax benefit

• Various cantons reduce or exempt the traffic tax over a certain period, depending on the fuel consumption (CO₂/km).



Purchase subsidy

• Purchase subsidies for a BEV can be up to CHF 5.000, depending on city/canton.



Regulation

n/a

Thailand



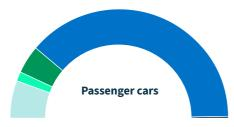
EV maturity scoring 40/100

EV adoption 8/25

Powertrain mix

All market new vehicles registrations 2022

11,5% BEV 2,4% PHEV 8,7% HEV 77,3% Petrol 0,1% Diesel





0,10% BEV & PHEV

99,9% Hybrid, alt fuel, petrol and diesel





Growth 2022 vs 2021

All market PC

- +776% BEV
- +420% PHEV
- **+13**% ICE

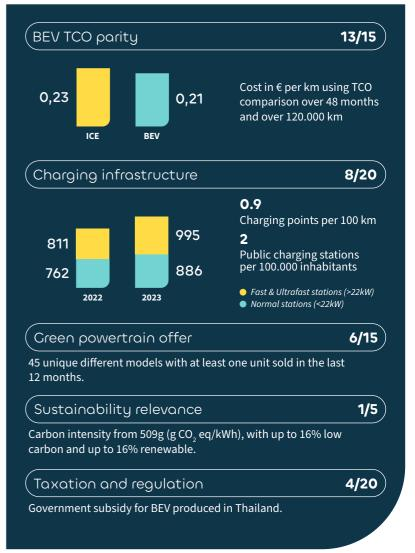
Top 3 BEV

All market PC

- 1 BYD Yuan Plus / Atto-3
- 2 Hozon auto Neta V
- 3 Ora R3 / Good Cat

Top 3 e-LCV

- 1 BYD T3 BEV
- 2 n/a
- 3 n/a







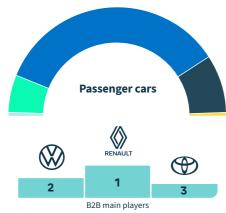
EV maturity scoring 25/100



Powertrain mix

All market new vehicles registrations 2022

1,5% BEV 10,9% HEV & PHEV 69% Petrol 17% Diesel 1,2% Other



n/a BEV & PHEV
n/a Hybrid
n/a Alt fuel
n/a Petrol
n/a Diesel



Growth 2022 vs 2021

All market PC

- +171% BEV
- **+30**% HEV
- **+6**% ICE

Top 3 BEV

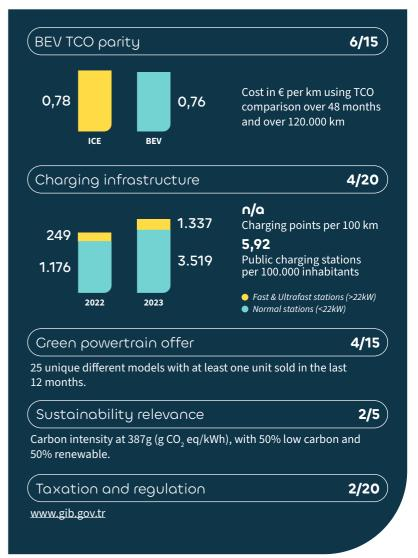
All market PC

- Tesla Model Y
- 2 TOGG T10X
- 3 Renault ZOE

Top 3 e-LCV

All market I CV

- Ford e-Transit
- 2 n/a
- 3 n/a



United Arab Emirates



EV maturity scoring 26/100

EV adoption 9/25

Powertrain mix

All market new vehicles registrations 2022

0,2% BEV
0% PHEV
10% HEV
86% Petrol
4% Diesel
n/o Other





n/a BEV & PHEV n/a Hybrid n/a Alt fuel 77% Petrol 23% Diesel





Growth 2022 vs 2021

All market PC

- +45% BEV
- **-24**% PHEV
- **+8**% ICE

Top 3 BEV

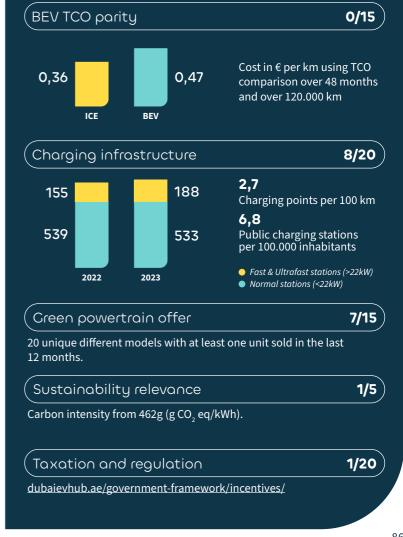
All market PC

- Tesla Model Y
- 2 Tesla Model 3
- 3 Tesla Model S

Top 3 e-LCV

All market LCV

- Peugeot e-Partner
- Peugeot e-Expert
- 3 n/a



EV adoption % related to Ayvens fleet.

< Back to the list of countries

United Kingdom



EV maturity scoring 60/100

EV adoption 15/25

Powertrain mix

All market new vehicles registrations 2022

12% BEV PHEV 21% HEV 30% Petrol Diesel 30% Other



B2B main players





Growth 2022 vs 2021

All market PC

- +39% BEV
- -16% PHEV
- -17% ICE

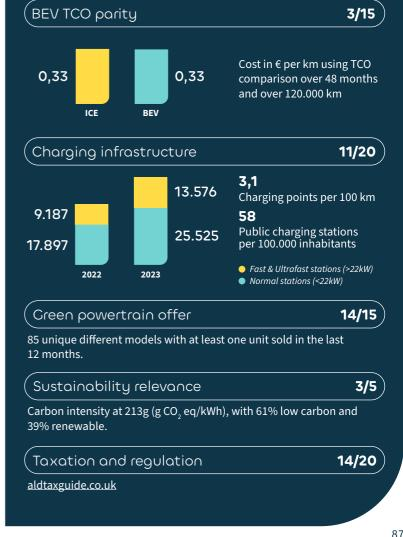
Top 3 BEV

All market PC

- 1 Tesla Model 3
- 2 Audi Q4 E-Tron
- 3 VW ID.3

Top 3 e-LCV

- 1 Opel/Vxh. Vivaro-e
- Peugeot e-Partner
- Peugeot e-Expert



United Kingdom

Taxation and regulation

14/20



Registration tax & ownership benefits

• BEV costing less than £40.000 are exempt from payment of annual circulation tax (Vehicle excise duty) until April 1st 2025 where all BEVs (inlcuding vehicles registered hisotrically) will be required to pay road tax.



Company tax benefit

- Preferential tax rates for electric and ultralow emission cars (<75g CO₂/km). For more details: <u>www.gov.uk/tax-company-benefits/tax-on-company-cars</u>.
- Company cars are taxed on 2% of list price. Between 2025/26 and 2027/28 this will increase by one percentage point each year, reaching 5% in the year from April 2028.
- Employers pay Class 1 A National Insurance contirbutions on benefits provided to employees at the above rates.



Employee benefit

 Benefit In Kind taxation is currently at 2% for BEV, between 2025/26 and 2027/28 this will increase by one percentage point each year, reaching 5% in the year from April 2028.



Purchase subsidy

- Additional grants for different vehicle types e.g. wheelchair accessible vehicles (MAVs), taxis, motorbikes etc - https://www.gov.uk/plug-in-vehicle-grants
- No purchase subsidies for passenger cars but there are purchase subsidies for eLCVS:
- Purchase subsidies for cars have been withdrawn.
- > Small vans < 2.500, < 50 g/km CO $_2$ and travel at least 60 miles with zero emissions = 35% of the purchase price up to £2,500
- > Large Vans >2.500 to 4.250, < 50 g/km CO₂ and travel at least 60 miles with zero emissions = 35% of the purchase price up to £5.000. This is capped at 1.000 grants per end user.



EV infrastructure subsidy

- There are different schemes for workplace charging, landlord owned property and local authorities, details can be found here: https://www.gov.uk/government/collections/government-grants-for-low-emission-vehicles
- There are no longer grants for owner occupied dwellings.
- From 2023, all new build propery has an associated parking space is required to have access to EV charging.



Regulation

- EVs get a 100% "cleaner vehicle discount" in the London Congestion Charge zone. It will continue to be available until at least December 25th 2025.
- A green licence plate is now available, making it easier for local authorities to provide incentives such as reduced parking fees or the use of bus lanes.

United States of America




EV maturity scoring 32/100

EV adoption 11/25

Powertrain mix

All market new vehicles registrations 2022

7,6% BEV
3,4% PHEV
5% HEV
80,5% Petrol
4% Diesel
0% Other





n/a BEV & PHEV
n/a Hybrid
n/a Alt fuel
n/a Petrol
n/a Diesel



B2B main players

Growth 2022 vs 2021

All market PC

- +66%BEV
- **+6**% PHEV
- -11% ICE


Top 3 BEV

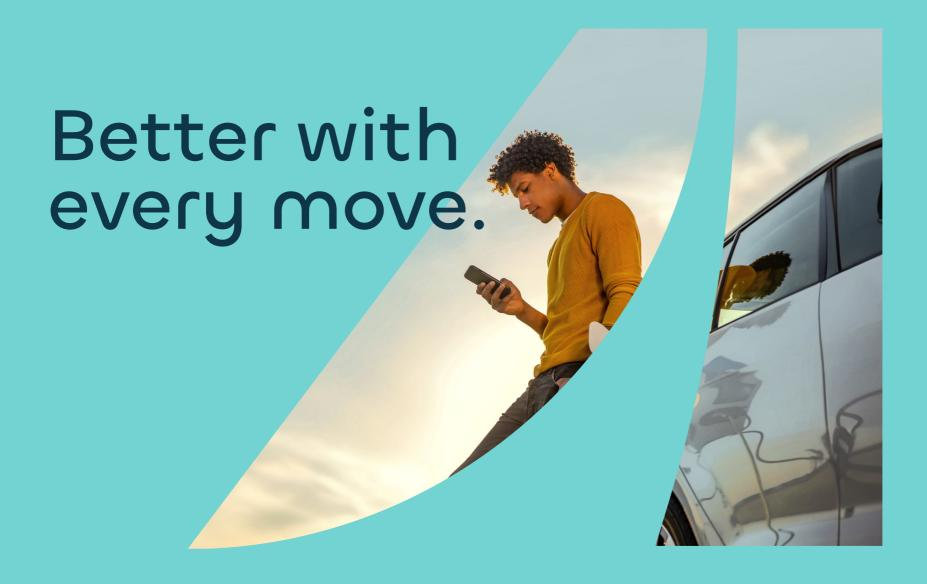
All market PC

- Tesla Model Y
- 2 Tesla Model 3
- Ford Mustang Mach-E

Top 3 e-LCV

- Rivian EDV
- 2 Ford E-Transit
- 3 Brightdrop EV600





This material has been approved solely by, and is the responsibility of Ayvens Global on the basis of the sources as listed and information provided by Ayvens Global. Ayvens Global makes no representation or warranty (express or implied) of any nature, nor does it accept any responsibility or liability of any kind, with respect to the accuracy or completeness of any of the information or opinions in this material. The information contained in this document is derived from sources that have not been independently verified. Ayvens Global gives no undertaking and is under no obligation to provide the recipient with access to any additional information or to update this document or to correct any inaccuracies in it which may become apparent, and it reserves the right, without giving reasons, at any time and in any respect to amend or terminate the information described herein.

Except in the case of fraudulent misrepresentation, neither Ayvens Global nor any of its affiliates, advisers or representatives shall have any liability for any direct, indirect, consequential or other losses or damages including loss of profits incurred by you or any third party that may arise from any reliance on (1) this document or for the reliability, accuracy, completeness or timeliness thereof or (2) for any other written or oral information made available by Ayvens Global in connection herewith or (3) any data which any such information





